Toll Brothers



EASLEY

Wieuca Farmhouse

HOME SITE 58 | 335 TILLMAN PASS | WOODSTOCK, GA 30188

Designer Appointed Features | EXTERIOR SELECTIONS

Designer Appointed Features are home details and finishes curated by the talented design professionals responsible for the distinctive looks found in our model homes.





Eider White SW7014

BOARD & BATTEN 4

Eider White
SW7014



FRONT DOOR
Banyon Brown

SW0077

Banyon Brown SW3522

GARAGE DOOR

Classic French Gray



ROOF



Charcoal

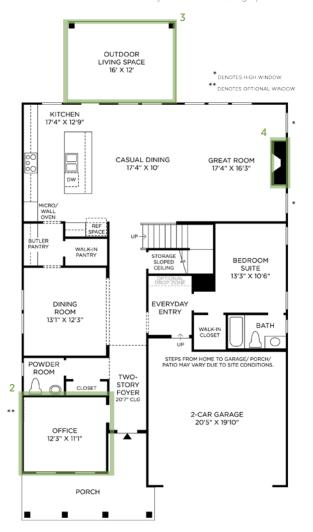


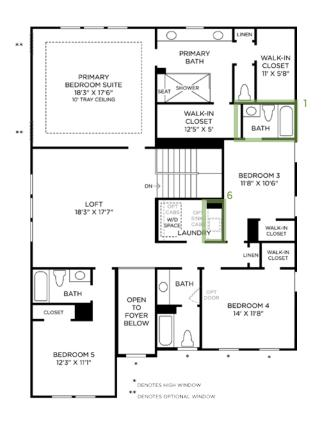
Classic French Gray SW0077



Designer Appointed Features | STRUCTURAL OPTIONS

Designer Appointed Features are home details and finishes curated by the talented design professionals responsible for the distinctive looks found in our model homes.





1 ADDITIONAL BATH PC367

2 OFFICE PC263300 3 OUTDOOR LIVING

PC263165

4 INTERIOR FIREPLACE OPTION

PC106037

5 CONVERT SECONDARY BATH

PC048645 (not shown)

6 LAUNDRY ROOM UTILITY SINK

PC047174

Designer Appointed Features | exterior selections

Designer Appointed Features are home details and finishes curated by the talented design professionals responsible for the distinctive looks found in our model homes.

1 SIDING

SHERWIN WILLIAMS
EIDER WHITE SW#7014

2 BOARD AND BATTEN

SHERWIN WILLIAMS
EIDER WHITE SW#7014

3 TRIM

SHERWIN WILLIAMS
CLASSIC FRENCH GRAY SW#0077

4 ROOF

ARCHITECTURAL SHINGLES


5 GARAGE

STD

CLASSIC FRENCH GRAY SW#0077

6 FRONT DOOR

3080 9 LITE PRAIRIE BANYON BROWN SW#3522



Designer Appointed Features | INTERIOR SELECTIONS- NATURAL ESSENTIAL

Designer Appointed Features are home details and finishes curated by the talented design professionals responsible for the distinctive looks found in our model homes.

1 WALL PAINT

Sherwin Williams
BRITE WHITE SW#901

2 INTERIOR DOORS

Masonite Two Panel EXTRA WHITE

3 INTERIOR DOOR HANDLES

Kwikset HANCOCK KNOB IRON BLACK

4 FLOORING-CARPET

Shaw STONE PATH

5 FLOORING-HARDWOOD

WHITE OAK APEX CRYSTAL

6 LIGHTING- FOYER

MODERN BLACK


7 FIREPLACE

42" DIRECT VENT

8 FIREPLACE SURROUND

BRICK

"QHEEN" OLD BAILEY





Designer Appointed Features | INTERIOR SELECTIONS

Designer Appointed Features are home details and finishes curated by the talented design professionals responsible for the distinctive looks found in our model homes.

1 WALL PAINT

Sherwin Williams
BRITE WHITE SW#901

2 INTERIOR DOORS

Masonite Two Panel EXTRA WHITE

3 INTERIOR DOOR HANDLES

Kwikset HANCOCK KNOB IRON BLACK

4 FLOORING-CARPET


Shaw STONE PATH

5 FLOORING-HARDWOOD

WHITE OAK APEX CRYSTAL

6 LIGHTING

MODERN BLACK



Designer Appointed Features | KITCHEN

Designer Appointed Features are home details and finishes curated by the talented design professionals responsible for the distinctive looks found in our model homes.

1 CABINETS

DIAMOND VIBE WESTBURKE MAPLE / WHITE

2 HARDWARE

ELEMENTS
136MB

3 COUNTERTOP-ISLAND

SILESTONE HELIX 3 CM

4 COUNTERTOP-PERIMETER

SILESTONE HELIX 3 CM

5 BACKSPLASH

SHAW 4 X 16 WHITE ARNOLD

6 FLOORING-HARDWOOD

WHITE OAK APEX CRYSTAL

7 FAUCET

KOHLER CRUE K-22972BL

8 SINK

KOHLER CAIRN K-8206CM1/BLACK

9 LIGHTING-ISLAND

MODERN BLACK

10 LIGHTING-DINING

MODERN BLACK





















Designer Appointed Features | KITCHEN

Designer Appointed Features are home details and finishes curated by the talented design professionals responsible for the distinctive looks found in our model homes.

1 CABINETS-ISLAND

DIAMOND VIBE WESTBURKE MAPLE / NAVAL

2 CABINETS-PERIMETER

DIAMOND VIBE WESTBURKE MAPLE / WHITE

3 CABINET DOOR HARDWARE

ELEMENTS
136MB

4 CABINET DRAWER HARDWARE

ELEMENTS 136MB

5 COUNTERTOP-ISLAND

SILESTONE HELIX 3 CM

6 COUNTERTOP-PERIMETER

SILEST ONE HELIX 3 CM

7 BACKSPLASH

SHAW 4 X 16 WHITE ARNOLD

8 FLOORING-HARDWOOD

WHITE OAK APEX CRYSTAL

9 FAUCET

KOHLER

10 SINK

KOHLER CAIRN K-8206CM1/BLACK

11 LIGHTING-ISLAND

Manufacturer Product
Color | Size or Description

12 LIGHTING-DINING

Manufacturer Product
Color | Size or Description



























Designer Appointed Features | KITCHEN APPLIANCES

Designer Appointed Features are home details and finishes curated by the talented design professionals responsible for the distinctive looks found in our model homes.

1 REFRIGERATOR

NA Color | Size or Description

2 RANGE

WHIRLPOOL WCG55US6H / 36"

3 VENT HOOD

WHIRLPOOL 36" CANOPY HOOD / WVW7336JS

4 WALL OVEN


WHIRLPOOL DW OVEN / WOD77ECOHS

5 MICROWAVE

WHIRLPOOL 2.2 CU FT / WMC50522HZ

6 DISHWASHER

WHIRLPOOL 24" DISHWASHER / WDT530522HZ





Designer Appointed Features | KITCHEN APPLIANCES

Designer Appointed Features are home details and finishes curated by the talented design professionals responsible for the distinctive looks found in our model homes.

1 RANGE

WHIRLPOOL WCG55US6H / 36"

2 VENT HOOD

WHIRLPOOL 36" CANOPY HOOD / WVW7336JS

3 WALL OVEN

WHIRLPOOL DW OVEN / WOD77ECOHS


4 MICROWAVE

WHIRLPOOL 2.2 CU FT / WMC50522HZ

5 DISHWASHER

WHIRLPOOL 24" DISHWASHER / WDT530522HZ







1

2

7





4

5



Designer Appointed Features | POWDER ROOM

3

Designer Appointed Features are home details and finishes curated by the talented design professionals responsible for the distinctive looks found in our model homes.

1 CABINET

DIAMOND VIBE WESTBRUKE MAPLE / WHITE

2 FAUCET

KOHLER SH HINT PITCH / BLACK

3 TOILET

KOHLER WINDHAM / WHITE

4 FLOORING

WHITE OAK APEX CRYSTAL

5 LIGHTING

MODERN BLACK

6 BATH ACCESSORIES

ELEMENTS 136MB

















Designer Appointed Features | PRIMARY BATHROOM

Designer Appointed Features are home details and finishes curated by the talented design professionals responsible for the distinctive looks found in our model homes.

1 VANITY CABINETS

DIAMOND VIBE WESTBURKE MAPLE / MARITIME

2 HARDWARE

ELEMENTS
136MB

3 COUNTERTOP

SILESTONE MIAMI WHITE

4 FAUCET

KOHLER SH HINT / PITCH BL

5 SINK

CAXTON RECTANGLE UNDERMOUNT SINK

6 SHOWER TILE-WALLS


SHAW 12 X 24 TRANQUILITY 121 POLISHED

7 SHOWER TILE-FLOOR

SHAW 12 X 24 TRANQUILITY 121 POLISHED

8 TOILET

KOHLER WINDELL/WHITE


















Designer Appointed Features | DOWN FULL BATH

Designer Appointed Features are home details and finishes curated by the talented design professionals responsible for the distinctive looks found in our model homes.

1 CABINET

DIAMOND VIBE WESTBURKE MAPLE / WHITE

2 KNOBS

ELEMENTS
136MB

3 COUNTERTOP

HI-MACS NORDIC WHITE

4 WALL / FLOOR TILE

EMSEK

13 X 13 CONTESSA MATTE / ORO





2







Designer Appointed Features | UP HALL BATH

Designer Appointed Features are home details and finishes curated by the talented design professionals responsible for the distinctive looks found in our model homes.

1 CABINET

DIAMOND VIBE WESTBURKE MAPLE / WHITE

2 KNOBS

ELEMENTS
136MB

3 COUNTERTOP

HI-MACS NORDIC WHITE

4 WALL / FLOOR TILE

EMSER
13 X 13 CONTESSA MATTE / ORO



Designer Appointed Features | BED #3

Designer Appointed Features are home details and finishes curated by the talented design professionals responsible for the distinctive looks found in our model homes.

1 CABINET

DIAMOND VIBE WESTBURKE MAPLE / WHITE

2 KNOBS

ELEMENTS
136MB

3 COUNTERTOP

HI-MACS NORDIC WHITE

4 WALL / FLOOR TILE

EMSER
13 X 13 CONTESSA MATTE / ORO







Designer Appointed Features | BED #5

Designer Appointed Features are home details and finishes curated by the talented design professionals responsible for the distinctive looks found in our model homes.

1 CABINET

DIAMOND VIBE WESTBURKE MAPLE / WHITE

2 KNOBS

ELEMENTS
136MB

3 COUNTERTOP

HI-MACS NORDIC WHITE

4 WALL / FLOOR TILE

EMSER
13 X 13 CONTESSA MATTE / ORO

