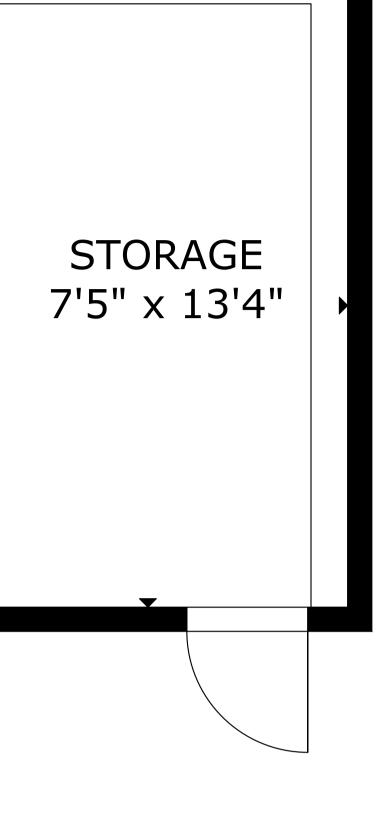
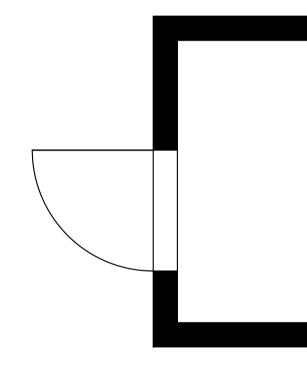
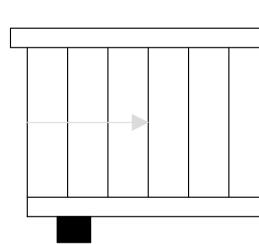
LOWER FLOOR





BASEMENT 30'2" x 39'4"



GROSS INTERNAL AREA TOTAL: 3,647 sq ft LOWER FLOOR: 1,145 sq ft, MAIN FLOOR: 1,385 sq ft, UPPER LEVEL 1: 1,117 sq ft SIZE AND DIMENSIONS ARE APPROXIMATE, ACTUAL MAY VARY

