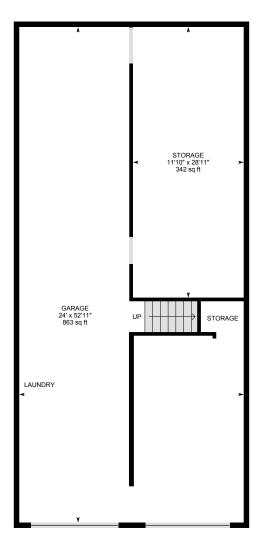
Main Building: Total Exterior Area Above Grade 1390 sq ft









Basement Garage (Below Grade)
Exterior Area 77 sq ft

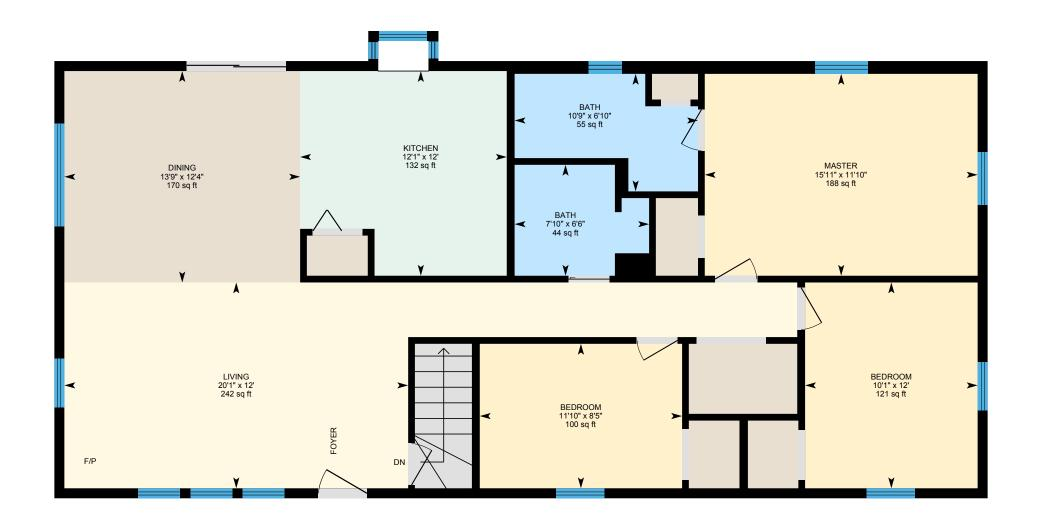
1st Floor Exterior Area 1390 sq ft



PREPARED: May, 2020



1st Floor Total Exterior Area 1390 sq ft
Total Interior Area 1296 sq ft



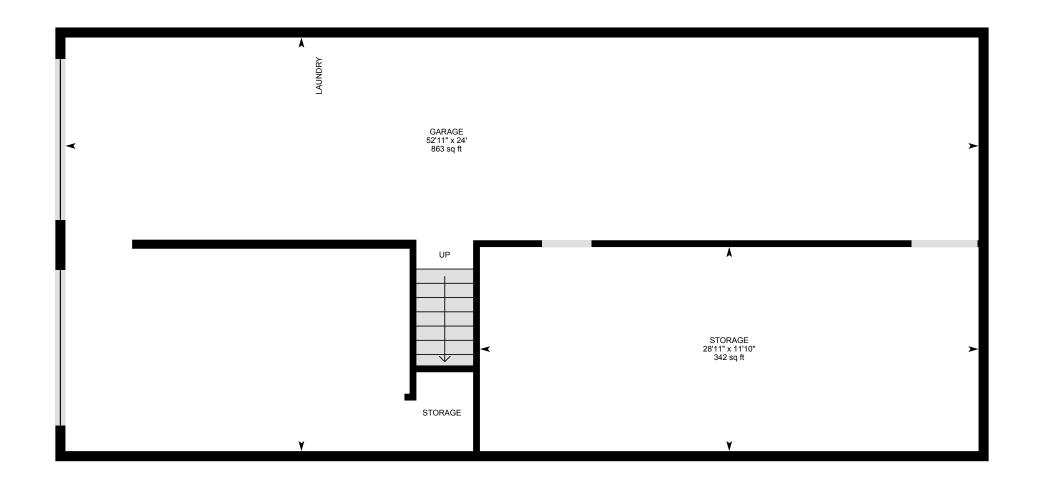
PREPARED: May, 2020







Basement Garage Total Exterior Area 77 sq ft
Total Interior Area 24 sq ft







Property Details

Room Measurements

Only major rooms are listed. Some listed rooms may be excluded from total interior floor area (e.g. garage). Room dimensions are largest length and width; parts of room may be smaller. Room area is not always equal to product of length and width.

Main Building

1ST FLOOR

Bath: 6'10" x 10'9" | 55 sq ft

Bedroom: 8'5" x 11'10" | 100 sq ft

Bedroom: 12' x 10'1" | 121 sq ft

Dining: 12'4" x 13'9" | 170 sq ft

Kitchen: 12' x 12'1" | 132 sq ft

Living: 12' x 20'1" | 242 sq ft

Bath: 6'6" x 7'10" | 44 sq ft

BASEMENT GARAGE

Garage: 24' x 52'11" | 863 sq ft Storage: 11'10" x 28'11" | 342 sq ft

Master: 11'10" x 15'11" | 188 sq ft

Floor Area Information

For explanation of floor area calculations and method of measurement please see https://youriguide.com/measure/. All displayed floor areas are rounded to nearest integer. Total area is computed before rounding and may not equal to sum of displayed floor areas.

Main Building

1ST FLOOR

Interior Area: 1296 sq ft
Perimeter Wall Length: 161 ft
Perimeter Wall Thickness: 7.0 in
Exterior Area: 1390 sq ft

BASEMENT GARAGE (Below Grade)

Interior Area: 24 sq ft
Excluded Area: 1222 sq ft
Perimeter Wall Length: 92 ft
Perimeter Wall Thickness: 7.0 in
Exterior Area: 77 sq ft

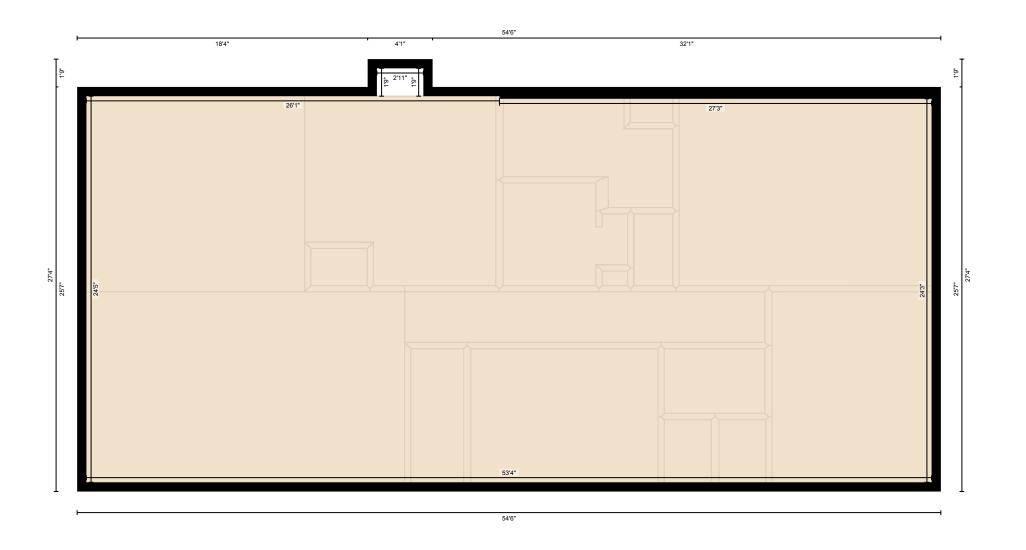
Total Above Grade Floor Area

Main Building Interior: 1296 sq ft

Main Building Exterior: 1390 sq ft



Measurement Diagram for: 1st Floor Exterior Wall Thickness: 7.0 in





Measurement Diagram for: Basement Garage Exterior Wall Thickness: 7.0 in

