Main Building: Total Exterior Area Above Grade 3774.24 sq ft







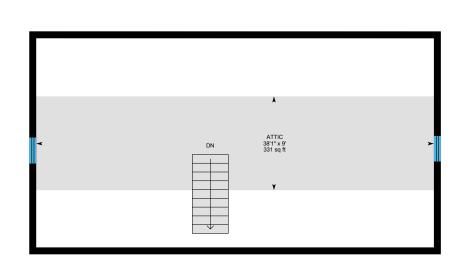
2nd Floor Exterior Area 1898.00 sq ft

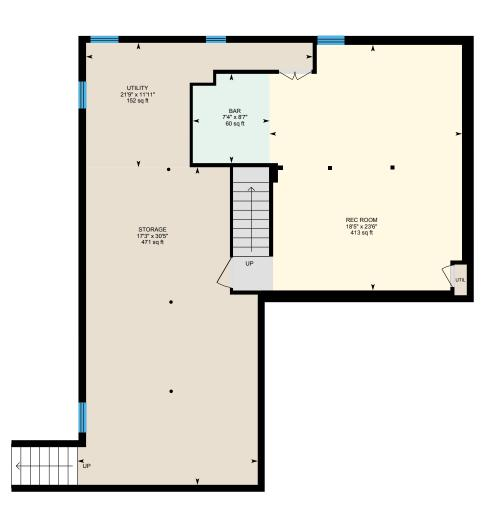
1st Floor Exterior Area 1440.26 sq ft





Main Building: Total Exterior Area Above Grade 3774.24 sq ft









Attic Exterior Area 435.97 sq ft Basement (Below Grade) Exterior Area 1278.71 sq ft



1st Floor Total Exterior Area 1440.26 sq ft
Total Interior Area 1309.59 sq ft









2nd Floor Total Exterior Area 1898.00 sq ft
Total Interior Area 1748.04 sq ft

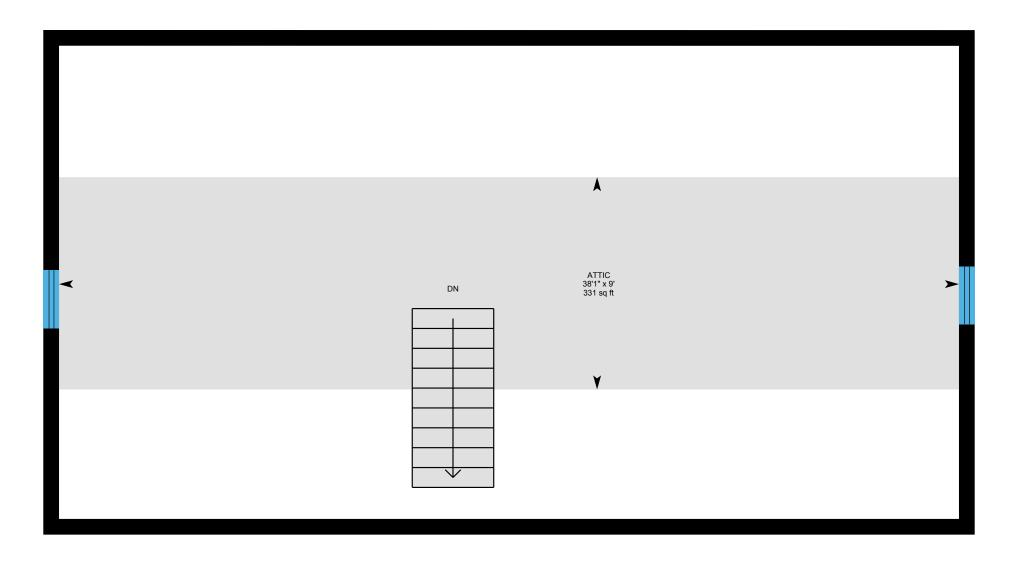








Attic Total Exterior Area 435.97 sq ft
Total Interior Area 356.76 sq ft







Basement Total Exterior Area 1278.71 sq ft
Total Interior Area 1162.86 sq ft







Property Details

Room Measurements

Only major rooms are listed. Some listed rooms may be excluded from total interior floor area (e.g. garage). Room dimensions are largest length and width; parts of room may be smaller. Room area is not always equal to product of length and width.

Main Building

1ST FLOOR

Bath: 4'6" x 8' | 36 sq ft Den: 12'5" x 14' | 154 sq ft

Dining: 12'10" x 14'8" | 171 sq ft Garage: 35'5" x 23'10" | 802 sq ft Kitchen: 12'6" x 15'2" | 186 sq ft Living: 14'8" x 22'8" | 324 sq ft Office: 10'1" x 12'6" | 115 sq ft

2ND FLOOR

Bath: 7'7" x 8'1" | 60 sq ft Bath: 9'7" x 11' | 106 sq ft Bath: 7'5" x 10'4" | 64 sq ft

Bedroom: 13'6" x 12'6" | 157 sq ft Bedroom: 10'3" x 11'10" | 121 sq ft Bedroom: 10'3" x 12' | 123 sq ft

Closet: 10 sq ft

Family: 12'5" x 23'9" | 270 sq ft Laundry: 7'5" x 9' | 61 sq ft Primary: 12' x 25'5" | 269 sq ft

ATTIC

Attic: 38'1" x 9' | 331 sq ft

BASEMENT

Bar: 7'4" x 8'7" | 60 sq ft

Rec Room: 18'5" x 23'6" | 413 sq ft

Floor Area Information

Floor areas include footprint area of interior walls. All displayed floor areas are rounded to two decimal places. Total area is computed before rounding and may not equal to sum of displayed floor areas.

Main Building

1ST FLOOR

Interior Area: 1309.59 sq ft
Excluded Area: 801.65 sq ft
Perimeter Wall Length: 196 ft
Perimeter Wall Thickness: 8.0 in
Exterior Area: 1440.26 sq ft

2ND FLOOR

Interior Area: 1748.04 sq ft
Excluded Area: 10.04 sq ft
Perimeter Wall Length: 225 ft
Perimeter Wall Thickness: 8.0 in
Exterior Area: 1898.00 sq ft

ATTIC

Interior Area: 356.76 sq ft
Perimeter Wall Length: 119 ft
Perimeter Wall Thickness: 8.0 in
Exterior Area: 435.97 sq ft

BASEMENT (Below Grade)

Interior Area: 1162.86 sq ft
Perimeter Wall Length: 174 ft
Perimeter Wall Thickness: 8.0 in
Exterior Area: 1278.71 sq ft



Property Details

Room Measurements

Storage: 17'3" x 30'5" | 471 sq ft Utility: 21'9" x 11'11" | 152 sq ft

Floor Area Information

Total Above Grade Floor Area

Main Building Interior: 3414.39 sq ft
Main Building Excluded: 811.68 sq ft
Main Building Exterior: 3774.24 sq ft



iGUIDE Method of Measurement

Definitions

Interior Area is a per floor calculation, made by measuring to the inside surface of the exterior walls.

Excluded Area is a sum of interior areas of all rooms (measured to the inside surface of room walls) that are excluded from the Interior Area for a floor. Prescribed area exclusions can vary from region to region. Examples of exclusions are spaces open to below, garages, cold cellars, crawl and reduced height spaces, non-enclosed open spaces, such as decks and balconies.

The footprint of all interior walls and staircases is typically included in the reported Interior Area for a floor. The iGUIDE PDF floor plans use color to highlight all included areas. All excluded areas are shown white.

Exterior Area is a per floor calculation, made by measuring to the outside surface of the exterior walls, see below for calculation details.

Grade is the ground level at the perimeter of the exterior finished surface of a house. A floor is considered to be above grade if its floor level is everywhere above grade.

Total Interior Area is the sum of all Interior Areas.

Total Excluded Area is the sum of all Excluded Areas.

Total Exterior Area is the sum of all Exterior Areas.

Unfinished Area is the sum of interior areas of all unfinished rooms (measured to the inside surface of room walls).

Finished Area is Exterior Area minus Unfinished Area. Finished Area includes the footprint of interior and exterior walls.

iGUIDE Exterior Area Calculation

Exterior Area = [Perimeter Wall Thickness] x [Perimeter Wall Length] + [Interior Area]

Notes

- A. **Perimeter Wall Thickness** is an independent measurement taken from the property, typically, at the main entrance. Considerations are not made for varying wall thickness around the perimeter.
- B. **Perimeter Wall Length** is the sum of lengths of all exterior wall segments on a particular floor. When used to calculate Total Exterior Area Above Grade based on Total Interior Area Above Grade, it is the sum of perimeter wall lengths of all floors above grade.

Disclaimer

All dimensions and floor areas must be considered approximate and are subject to independent verification.

