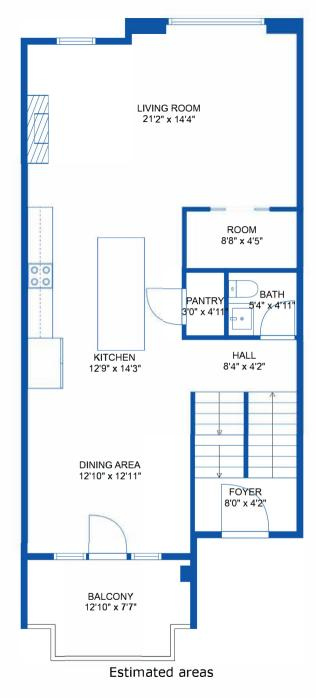


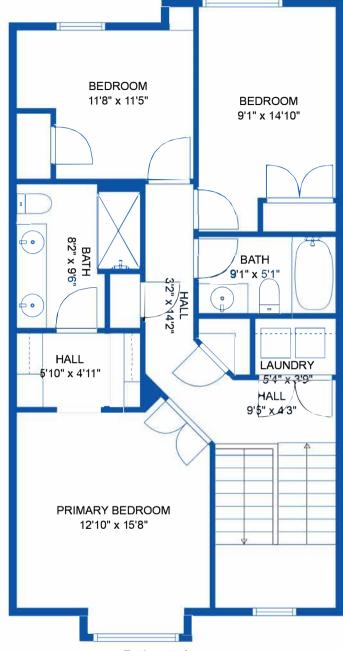
## Estimated areas







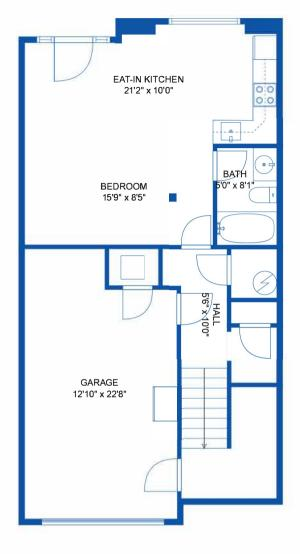




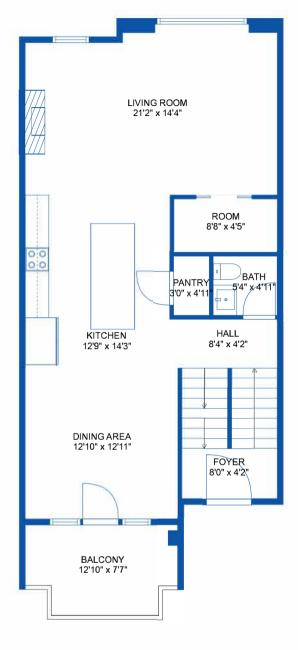
## Estimated areas







FLOOR 1



**BEDROOM** 

11'8" x 11'5"

BATH 8'2" x 9'6"

HALL

5'10" x 4'11"

FLOOR 3

PRIMARY BEDROOM 12'10" x 15'8" BEDROOM

9'1" x 14'10"

BATH

9'1" x 5'1"

LAUNDRY 5'4" x 3'9"

HALL

9'5" x 4'3"

HALL 3'2" x 14'2"

FLOOR 2

## Estimated areas



