# GILBERTSON RESIDENCE

# 210 GRIZZLY LANE DURANGO, COLORADO

#### PROJECT INFORMATION

PARCEL NUMBER:	537530402044
ACCOUNT NUMBER:	R430511
NAME:	DOUGLAS SHANE AND CATHY SUE GILBERTSON
ADDRESS:	210 GRIZZLY LANE DURANGO, COLORADO 81301
SUBDIVISION:	WILDERNESS LAKE MOUNTAIN ESTATES
LEGAL DESCRIPTION:	SUBDIVISION: WILDERNESS LK MT EST LOT: 11-A-R WILDERNESS LAKE MTN ESTATES LOT 11 & LOT 11A BA, PROJ 2006-0362 210 GRIZZLY LANE DURANGO 81301

3.068 ACRES

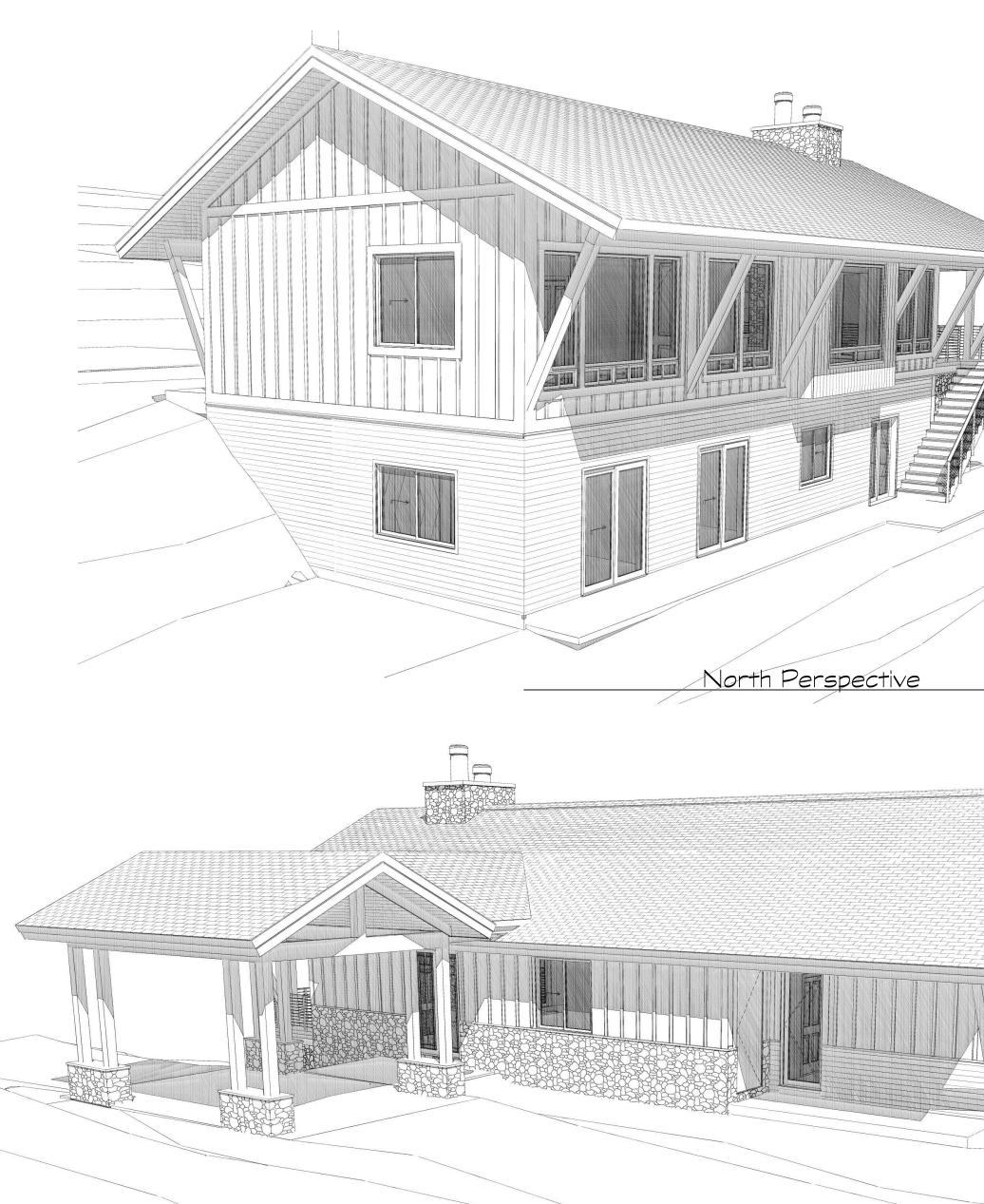
#### PROJECT DESCRIPTION NEW CONSTRUCTION OF A RESIDENTIAL STRUCTURE WITH GREAT ROOM, KITCHEN, MASTER SUITE WITH BATH AND CLOSET, POWDER, PANTRY/LAUNDRY, WORKSHOP, TWO CAR GARAGE, BEDROOM, BEDROOM/OFFICE AND MUSIC ROOM

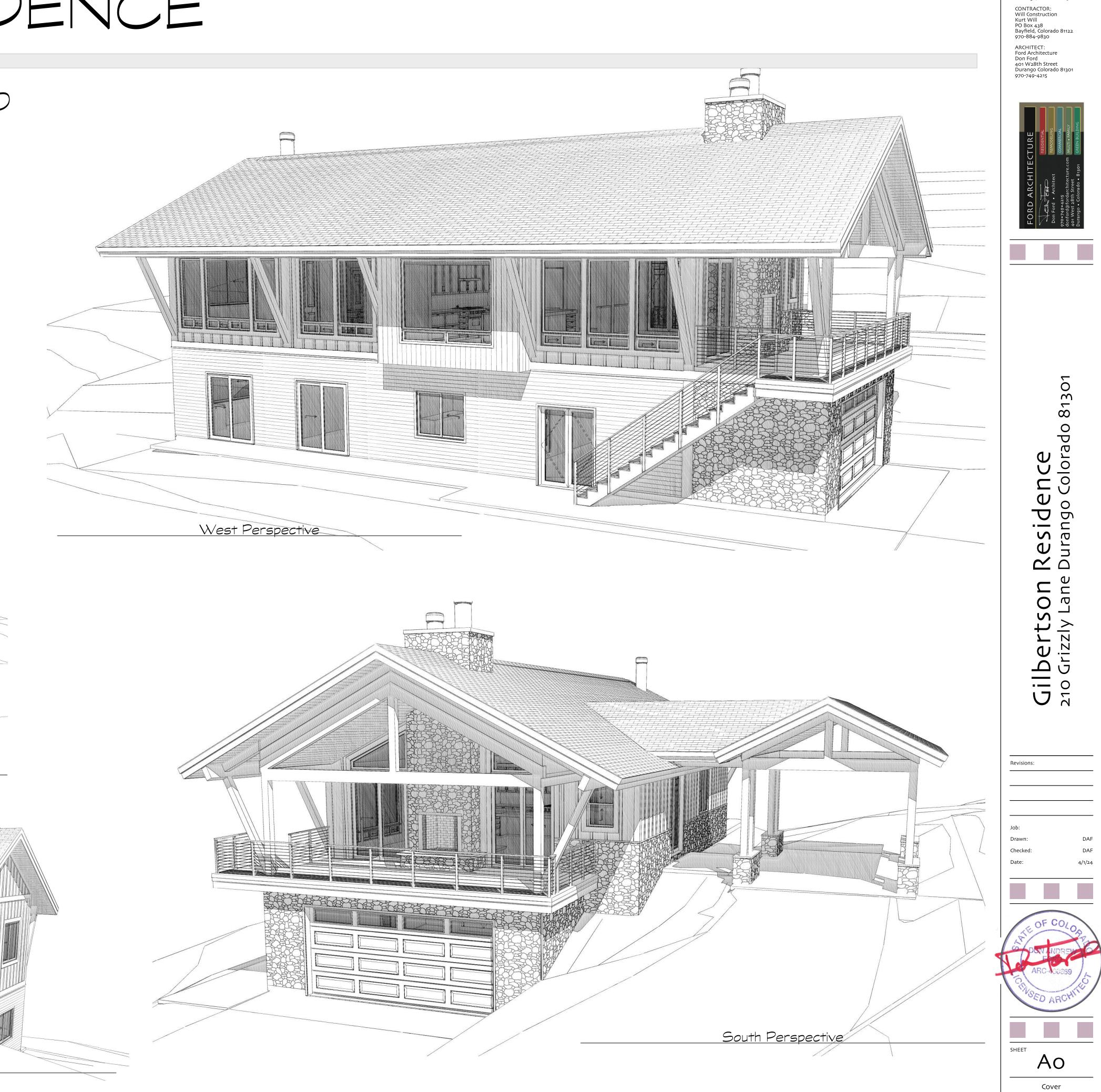
#### BUILDING AREA SUMMARY

MAIN FLOOR	1595 SF
BASEMENT	1098 SF
TOTAL LIVING AREA	2693 SF
GARAGE	818 SF

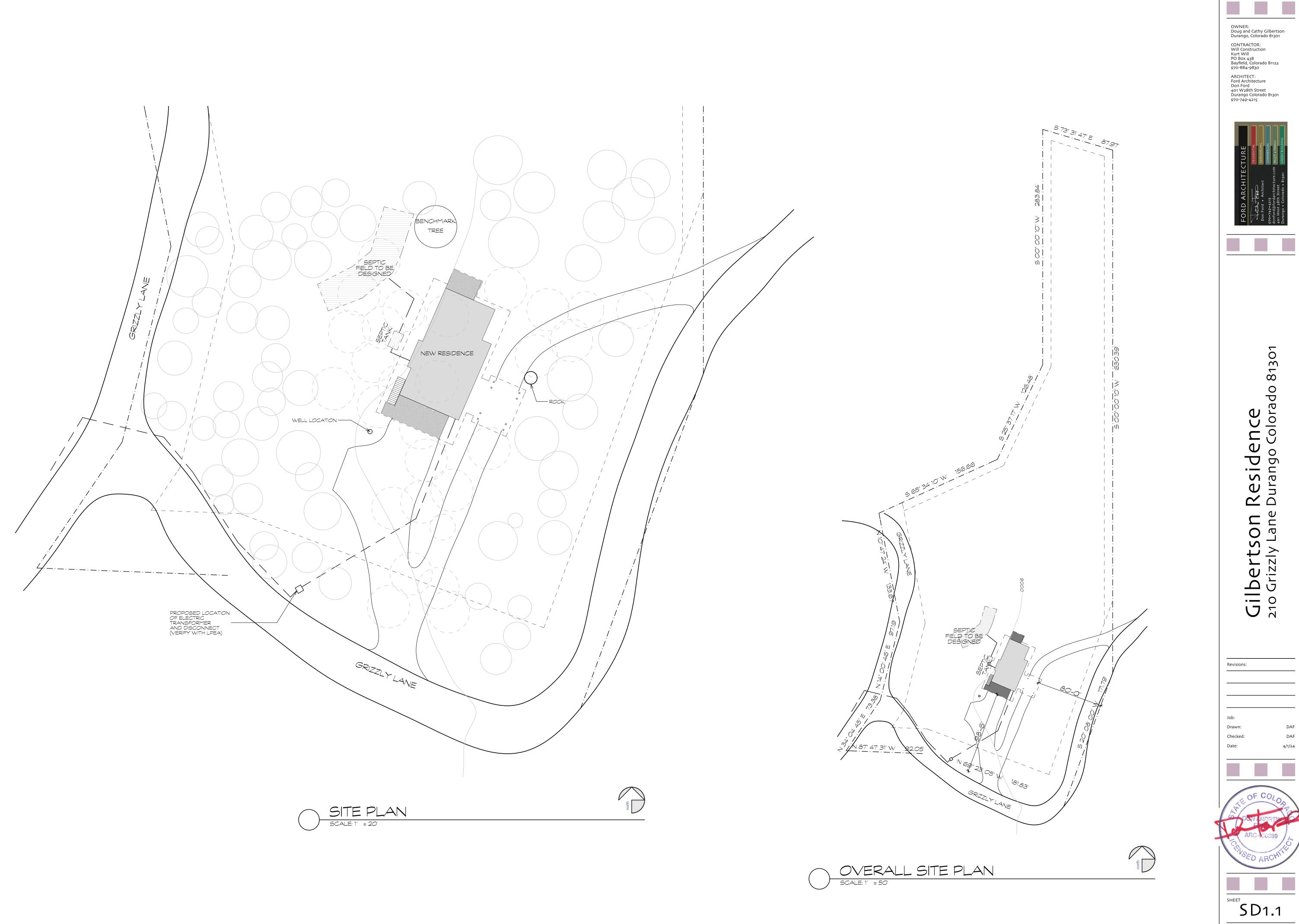


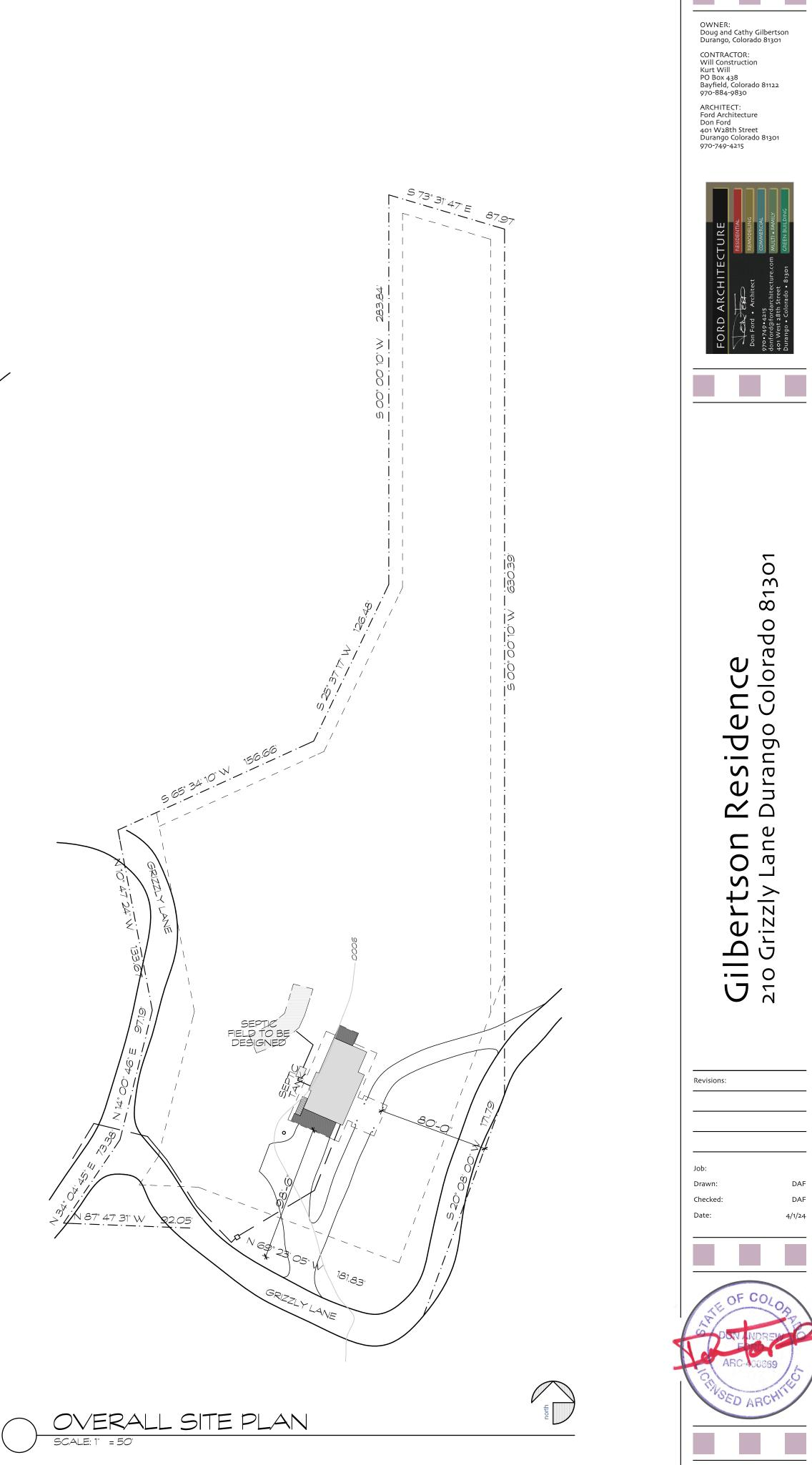
DESIGN SNOW LOAD: 136 PSF



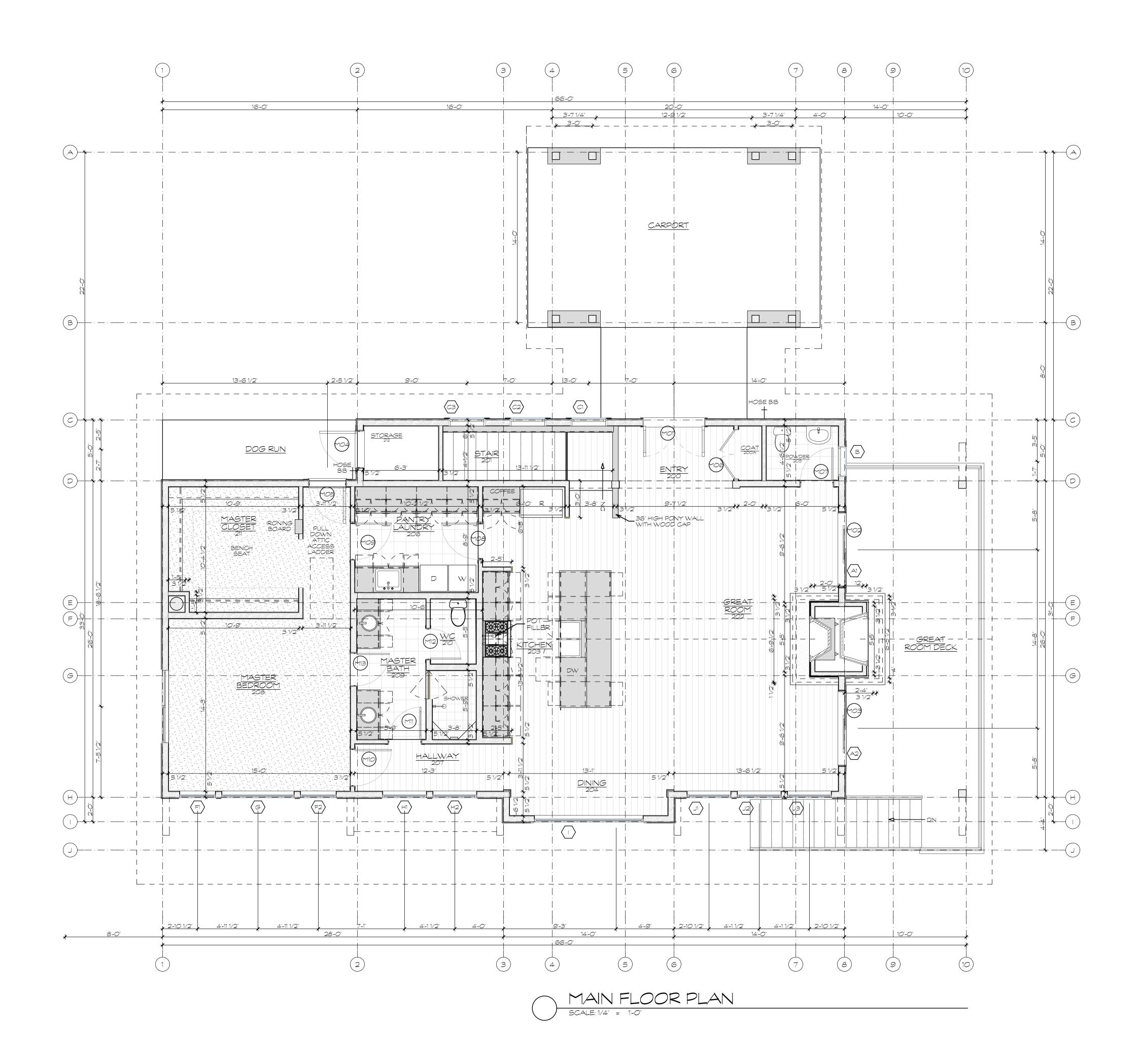


OWNER: Doug and Cathy Gilbertson Durango, Colorado 81301





Site Plan

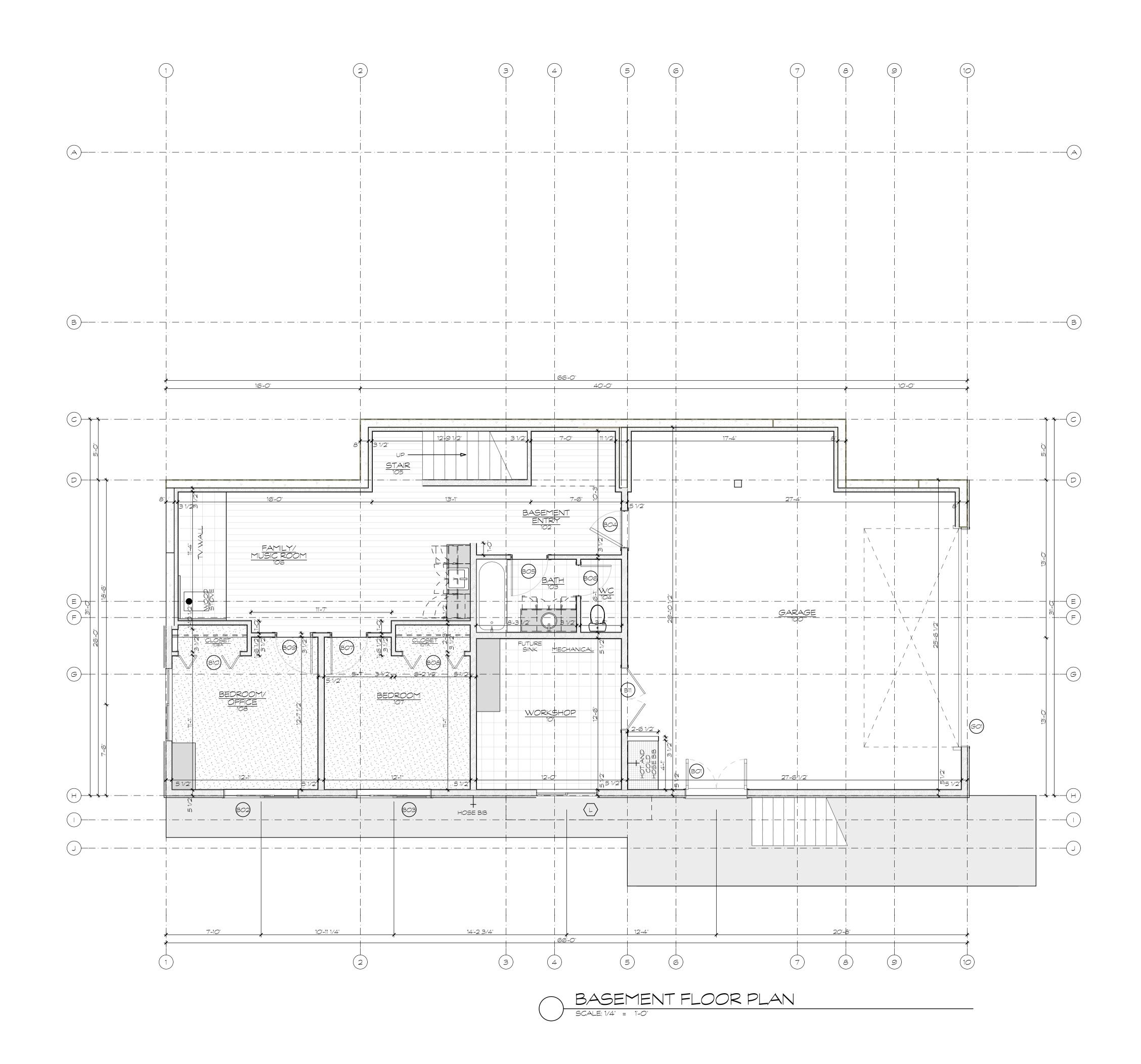


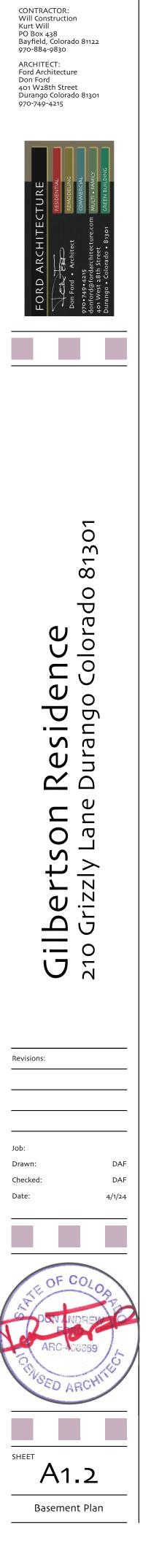


Gilbertson Residence 210 Grizzly Lane Durango Colorado 8130

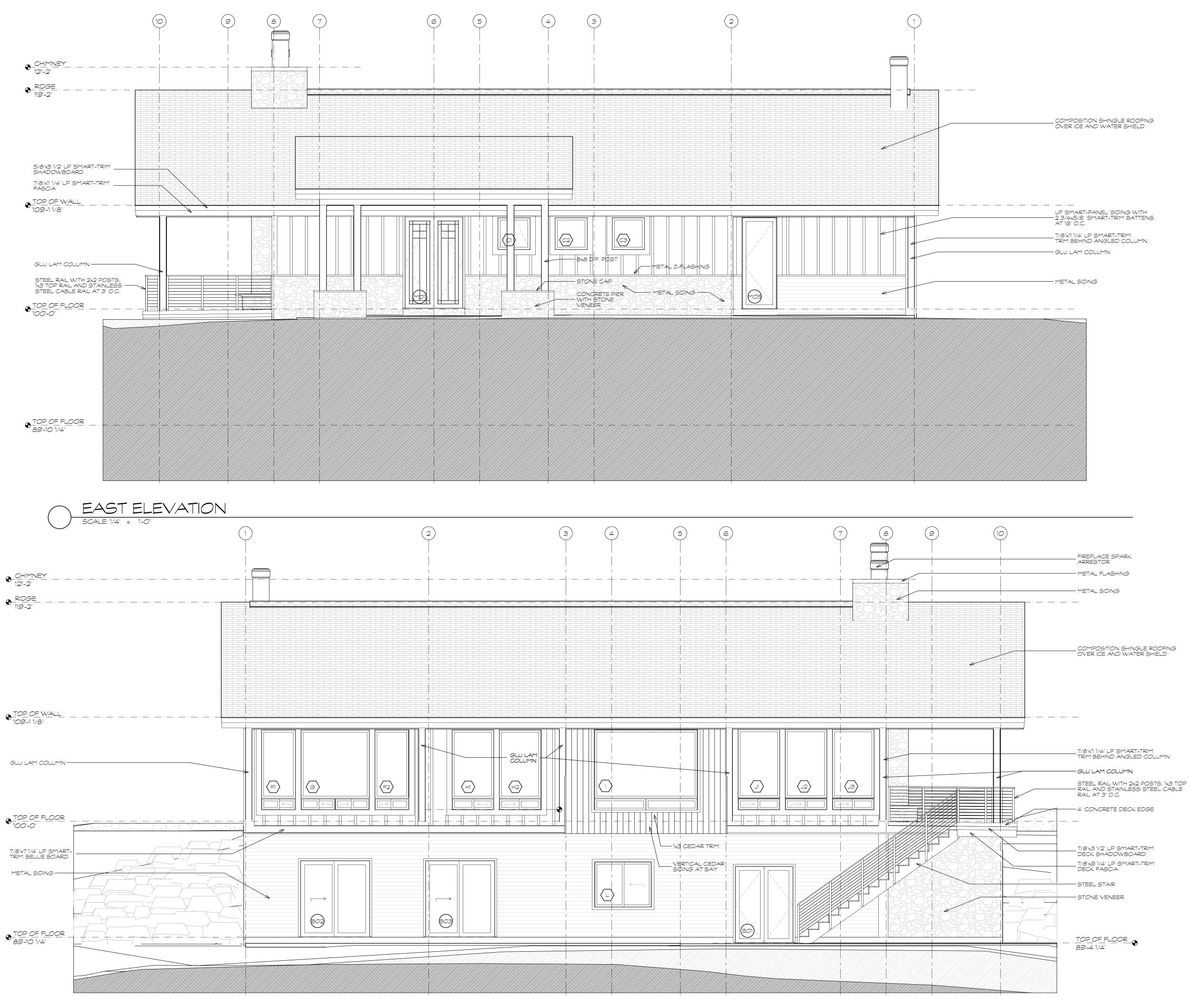
~







OWNER: Doug and Cathy Gilbertson Durango, Colorado 81301





SCALE: 1/4" = 1'-0"

LP 'SMART-PANEL' SIDING WITH — 2 3/4x5/8" 'SMART-TRIM' BATTENS AT 16" O.C.



OWNER: Doug and Cathy Gilbertson Durango, Colorado 81301

# 130 ò op **Sidence** rango Colorad Ð **On** Lane Gilberts 210 Grizzly S



#### DOOR SCHEDULE-MAIN FLOOR

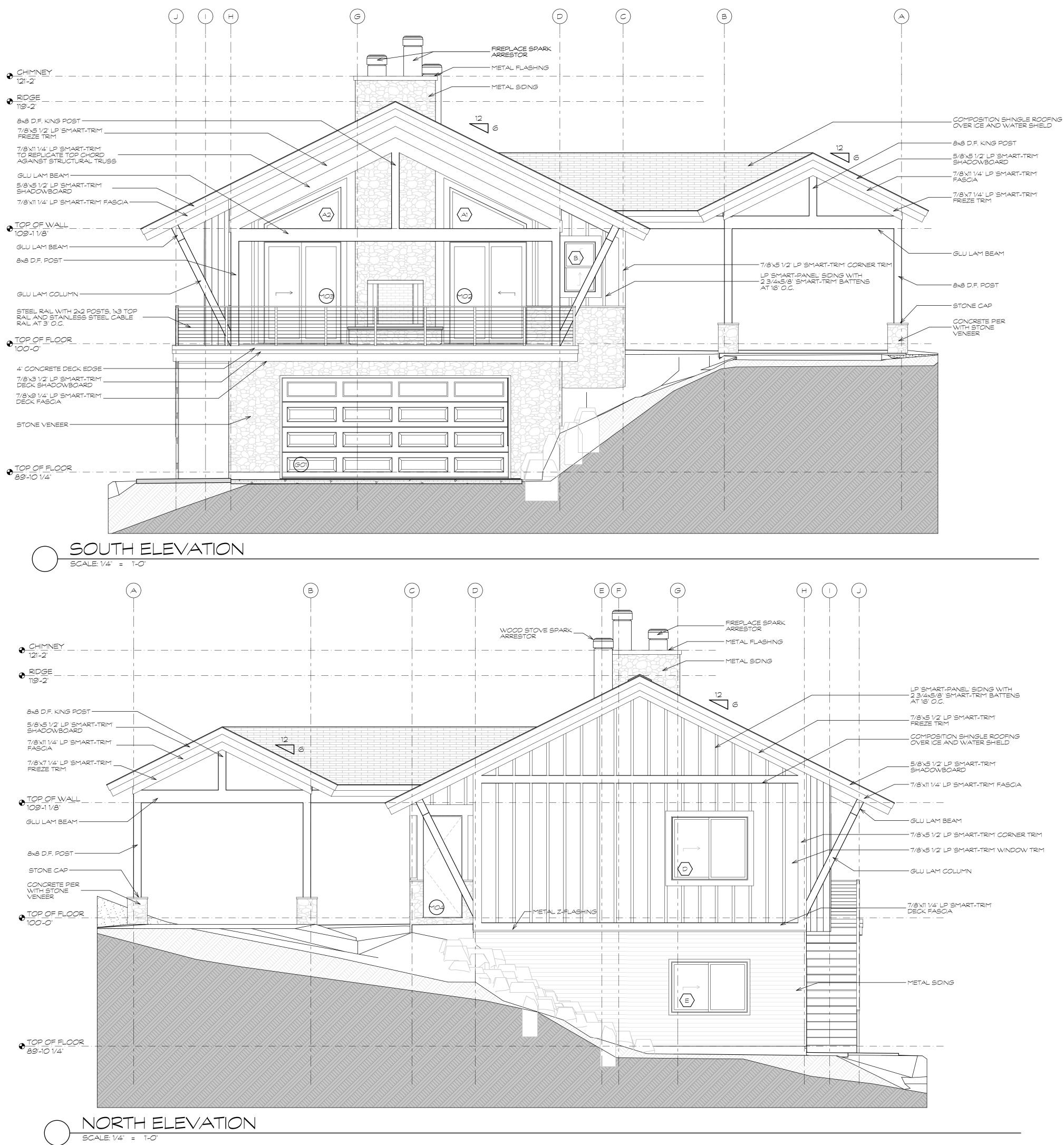
D LOCA	ATION	SIZE (NOM)	TYPE	LOCK
) 200	Entry	5'-0"×8'-0"	Full Light Double Entry Door	Entry with Dead Bolt
202	Great Room	6'-0"×8'-0"	Sliding Patio Door	Manufacturers Hardware
3 202	Great Room	6'-0"×8'-0"	Sliding Patio Door	Manufacturers Hardware
212	Storage	3'-0"×8'-0"	Insulated Metal Door	Entry with Dead Bolt
9 208	Master Bedroom	3'-0"×8'-0"	Full Light Insulated Metal Door	Entry with Dead Bolt
) 200A	Coat	4'-0"×8'-0"	Double Wood Interior Door	Ball Latch/Dummy Handle
) 205	Powder	2'-8"×8'-0"	Single Wood Interior Door	Privacy
206	Pantry/Laundry	3'-0"×8'-0"	Single Wood Interior Door	Privacy
206	Pantry/Laundry	3'-0"×8'-0"	Single Wood Interior Door	Passage
208	Master Bedroom	3'-0"×8'-0"	Single Wood Interior Door	Privacy
) 209	Master Bath	2'-8"×8'-0"	Single Full Obscured Light Wood Interior Door	Privacy
2) 210	Master Bath WC	2'-6"×8'-0"	Single Full Obscured Light Wood Interior Door	Privacy
3) 209	Master Bath	2'-8"×6'-8"	Single Wood Interior Door	Privacy

#### DOOR SCHEDULE-BASEMENT

$\supset$	LOCA	TION	SIZE (NOM)	TYPE	LOCK
0)	100	Garage	5'-0"×6'-8"	Double Full Light Insulated Metal Door	Entry with Dead Bolt/Floor Bolt
2	108	Bedroom/Office	6'-0"×6'-8"	Sliding Patio Door	Manufacturers Hardware
	107	Bedroom	6'-0"×6'-8"	Sliding Patio Door	Manufacturers Hardware
24	102	Basement Entry	3'-0"×6'-8"	Solid Wood Fire Door	Entry with Dead Bolt
55	103	Bath	3'-0"×6'-8"	Single Wood Interior Door	Privacy
	104	Bath WC	2'-6"×6'-8"	Single Full Obscured Light Wood Interior Door	Privacy
7	107	Bedroom	3'-0"×6'-8"	Single Wood Interior Door	Privacy
8	107A	Bedroom Closet	5'-0"×6'-8"	Double Bifold Mirror with Aluminum Frame	Manufacturers Hardware
	108	Bedroom/Office	3'-0"×6'-8"	Single Wood Interior Door	Privacy
0	108A	Bedroom/Office Closet	5'-0"×6'-8"	Double Bifold Mirror with Aluminum Frame	Manufacturers Hardware
	101	Workshop	5'-0"×6'-8"	Double Wood Interior Door	Passage/Floor Bolt
- C1) -	100	Garage	18'-0"×8'-0"	Insulated Sectional Garage Door	Side Mounted Opener

#### WINDOW SCHEDULE

	LOCATION	SIZE (NOM)	TYPE	Height	Note
202	Great Room	6'-3"×4'-0"	Trapezoid Left	Sill above floor=8'-8"	
202	Great Room	6'-3"×4'-0"	Trapezoid Right	Sill above floor=8'-8"	
	Verify trapezoid wir	ndow aligns with door below an	id leg length provides 6/12 slop	е	
205	Powder	2'-6"×4'-0"	Double Hung	Head above floor=8'-0"	Obscured Glass
201	Stair	3'-0"×3'-0"	Awning	Head above floor=8'-0"	
201	Stair	3'-0"×3'-0"	Picture	Head above floor=8'-0"	
201	Stair	3'-0"×3'-0"	Picture	Head above floor=8'-0"	
208	Master Bedroom	6'-0"×5'-0"	Horizontal Slider	Head above floor=8'-0"	
108	Bedroom/Office	6'-0"×4'-0"	Horizontal Slider	Head above floor=6'-8"	
208	Master Bedroom	3'-0"×7'-0" (6'-0"/1'-0")	Picture/Slider	Head above floor=8'-0"	
208	Master Bedroom	3'-0"×7'-0" (6'-0"/1'-0")	Picture/Slider	Head above floor=8'-0"	
208	Master Bedroom	6'-0"×7'-0" (6'-0"/1'-0")	Picture/Slider	Head above floor=8'-0"	
207	Hallway	3'-8"×7'-0" (6'-0"/1'-0")	Picture/Slider	Head above floor=8'-0"	
207	Hallway	3'-8"×7'-0" (6'-0"/1'-0")	Picture/Slider	Head above floor=8'-0"	
204	Dining	9'-0"×7'-0" (6'-0"/1'-0")	Picture/Double Picture	Head above floor=8'-0"	
202	Great Room	3'-8"×7'-0" (6'-0"/1'-0")	Picture/Slider	Head above floor=8'-0"	
202	Great Room	3'-8"×7"-0" (6'-0"/1'-0")	Picture/Slider	Head above floor=8'-0"	
202	Great Room	3'-8"×7"-0" (6'-0"/1'-0")	Picture/Slider	Head above floor=8'-0"	
101	Workshop	5'-0"×4'-0"	Horizontal Slider	Head above floor=6'-8"	



Will Construction Kurt Will PO Box 438 Bayfield, Colorado 81122 970-884-9830 ARCHITECT: Ford Architecture Don Ford 401 W28th Street Durango Colorado 81301 970-749-4215 

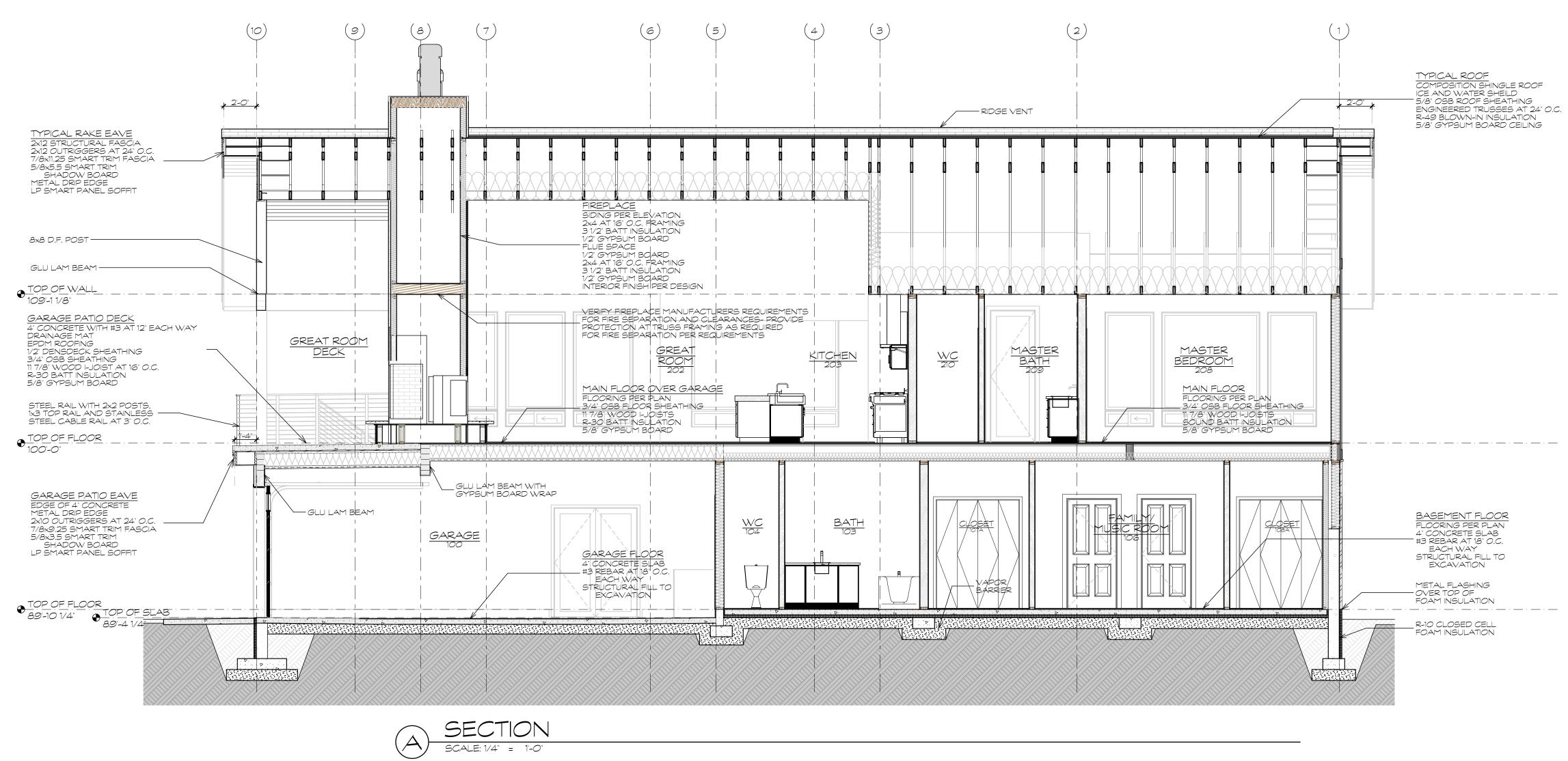
Doug and Cathy Gilbertson Durango, Colorado 81301

OWNER:

CONTRACTOR:

130  $\infty$ оp o Colorad side ango Ð Re Du **On** Lane Gilberts 210 Grizzly S





● <u>TOP OF WALL</u> 109'-1 1/8"

MAIN FLOOR FLOORING PER PLAN 3/4" OSB FLOOR SHEATHING ... 11 7/8" WOOD I-JOISTS SOUND BATT INSULATION 5/8" GYPSUM BOARD

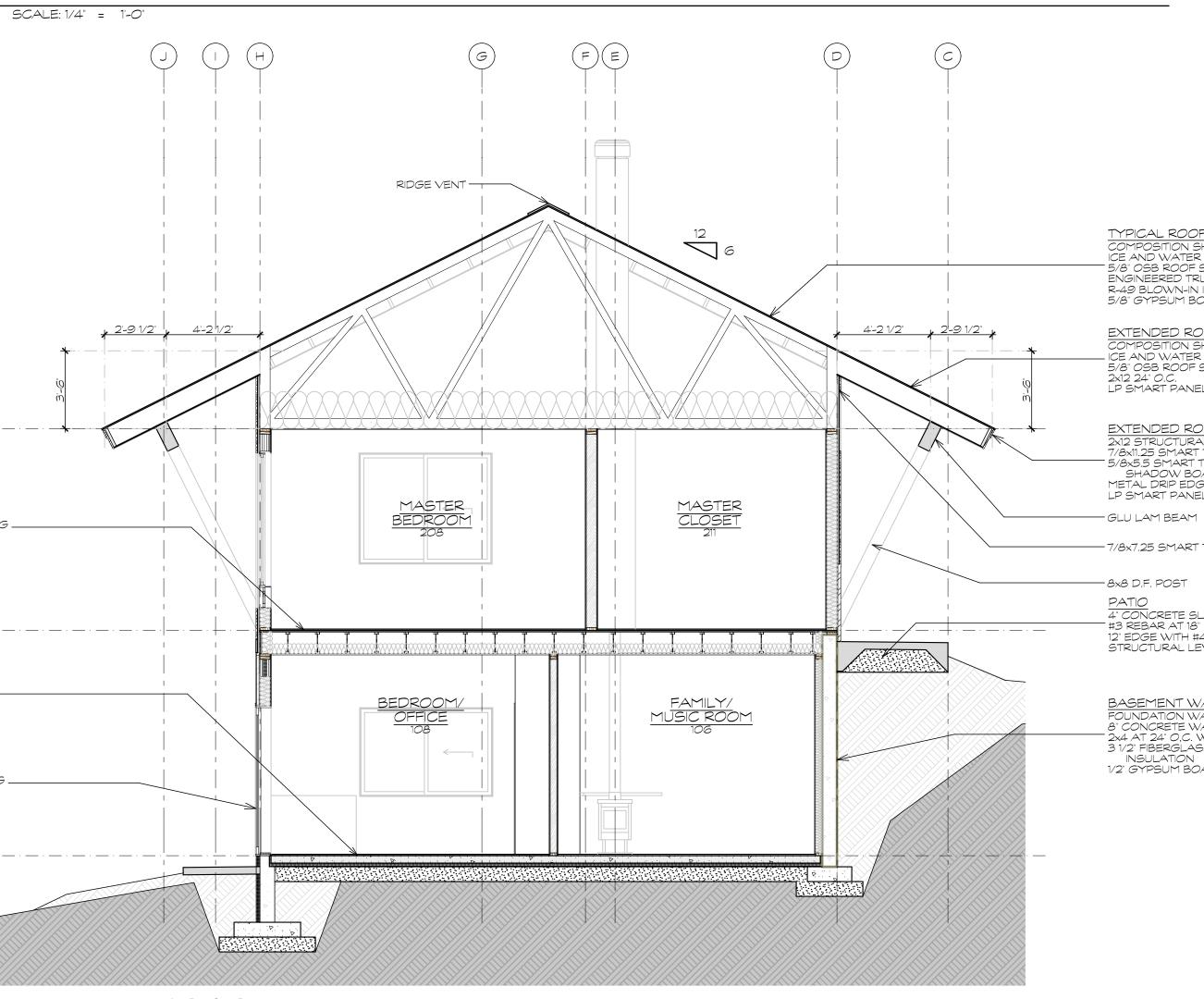
● <u>TOP OF FLOOR</u> 100'-0" GARAGE FLOOR FLOORING PER PLAN 4" CONCRETE SLAB

-

#3 REBAR AT 18" O.C. -EACH WAY STRUCTURAL FILL TO EXCAVATION

TYPICAL WALL SIDING PER ELEVATION HOUSE WRAP MEMBRANE 7/16" OSB WALL SHEATHING -2x6 STUD WALL FRAMING 5 1/2" FIBERGLASS BATT INSULATION 1/2" GYPSUM BOARD

● <u>TOP OF FLOOR</u> 89'-10 1/4"



B SECTION SCALE: 1/4" = 1'-0"

TYPICAL ROOF COMPOSITION SHINGLE ROOF ICE AND WATER SHELD 5/8" OSB ROOF SHEATHING ENGINEERED TRUSSES AT 24" O.C. R-49 BLOWN-IN INSULATION 5/8" GYPSUM BOARD CEILING

EXTENDED ROOF COMPOSITION SHINGLE ROOF - ICE AND WATER SHEILD 5/8" OSB ROOF SHEATHING 2x12 24" O.C. LP SMART PANEL SOFFIT

EXTENDED ROOF EAVE 2x12 STRUCTURAL FASCIA 7/8x11.25 SMART TRIM FASCIA 5/8x5.5 SMART TRIM SHADOW BOARD METAL DRIP EDGE LP SMART PANEL SOFFIT

- 7/8x7.25 SMART TRIM CROWN TRIM

PATIO 4" CONCRETE SLAB #3 REBAR AT 18" O.C. EACH WAY 12" EDGE WITH #4 HORIZONTAL STRUCTURAL LEVELING FILL

BASEMENT WALL FOUNDATION WATERPROOFING 8" CONCRETE WALL 2x4 AT 24" O,C. WALL FRAMING 3 1/2" FIBERGLASS BATT INSULATION 1/2" GYPSUM BOARD

Doug and Cathy Gilbertson Durango, Colorado 81301

-----

OWNER:

CONTRACTOR:

PO Box 438

Don Ford 401 W28th Street Durango Colorado 81301 970-749-4215

Will Construction Kurt Will

Bayfield, Colorado 81122 970-884-9830 ARCHITECT: Ford Architecture

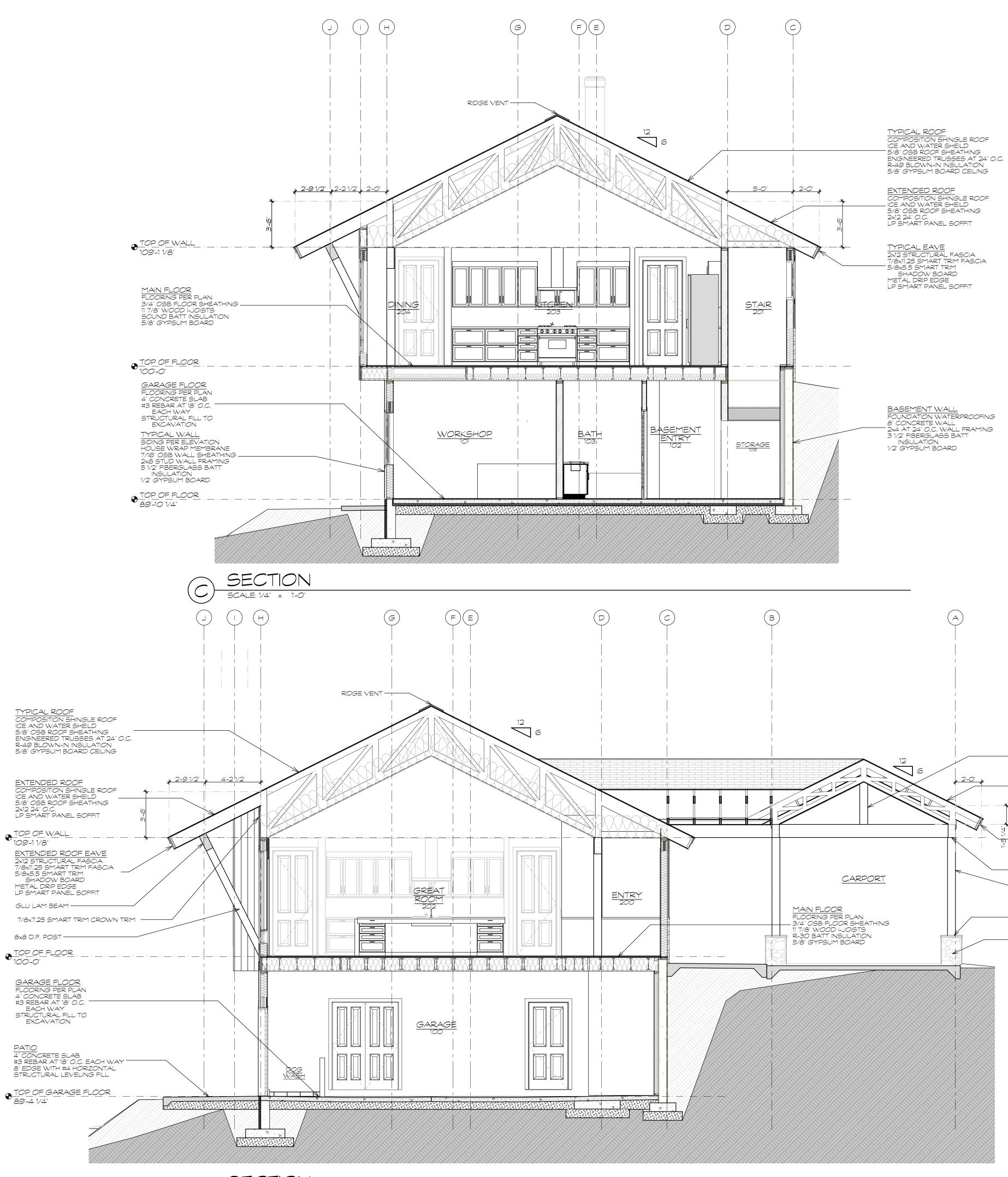
8 0 Δ Colora Φ 0 δ a N Ð  $\sim \overline{\Box}$ Ð **O** Lane S ilberts to Grizzly 5 U

\_

0

Μ







### 5 U Revisions: \_\_\_\_\_ -----Jop: Drawn: DAF Checked: DAF Date: 4/1/24 ------OF CC \_\_\_\_\_ SHEET A3.2

Section C and D



. OWNER:



0 Μ

8 0 Σ en ce Colora Ð 0 Ρ S N N Ð  $\sim \overline{\Box}$ Ð **OD** Lane S ilberts to Grizzly

CARPORT ROOF COMPOSITION SHINGLE ROOF – ICE AND WATER SHEILD 5/8" OSB ROOF SHEATHING ENGINEERED TRUSSES 24" O.C. LP SMART PANEL SOFFIT

(A)

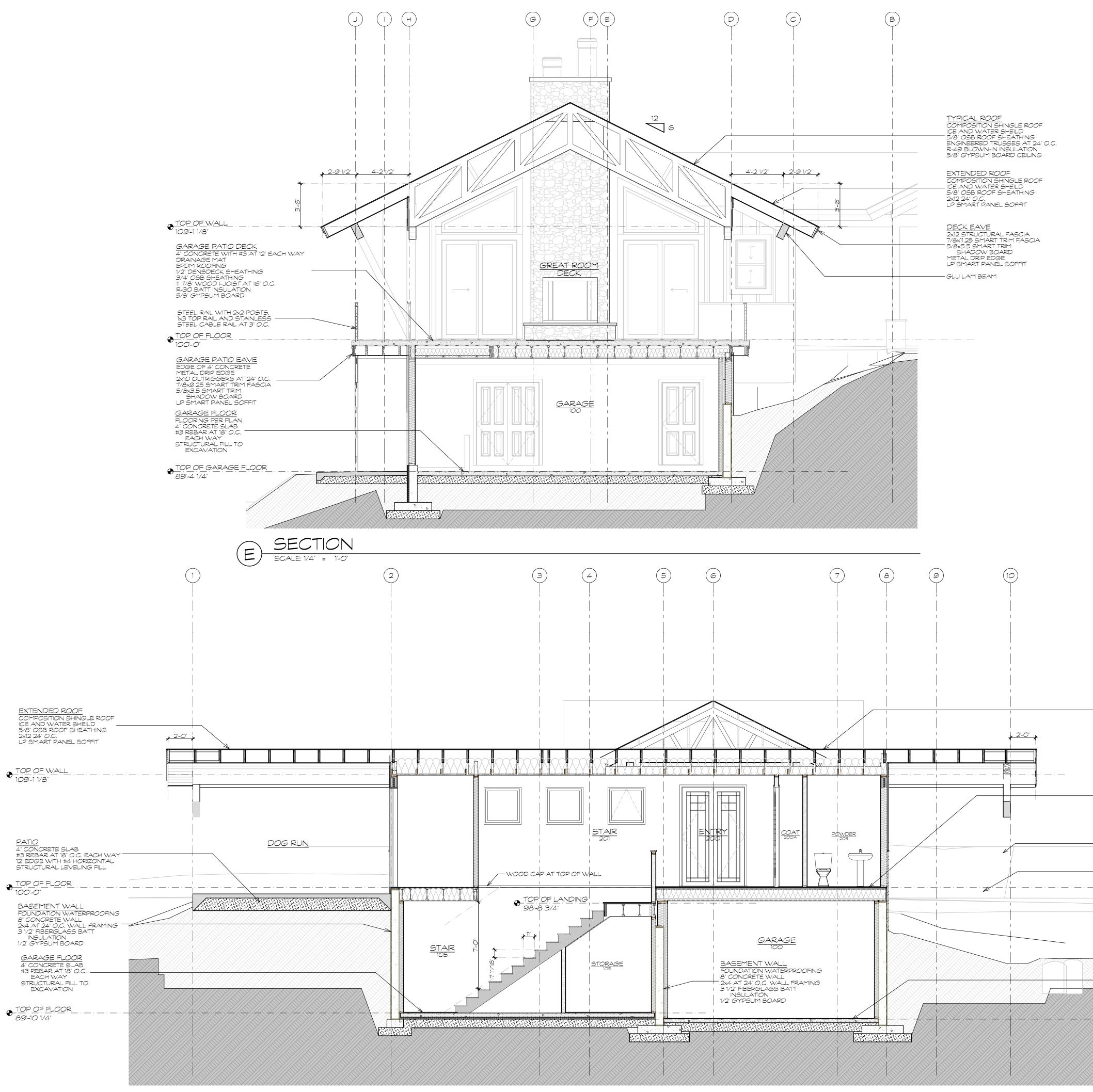
x 2'-0" x

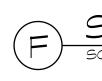
DECK EAVE 2x12 STRUCTURAL FASCIA 7/8x11.25 SMART TRIM FASCIA 5/8x5.5 SMART TRIM SHADOW BOARD METAL DRIP EDGE LP SMART PANEL SOFFIT

-GLU LAM BEAM — 8x8 D.F. POST - STONE CAP

CONCRETE PIER — WITH STONE VENEER

- 8x8 DECORATIVE D.F. KING POST





**SECTION** SCALE: 1/4" = 1'-0"

# TYPICAL ROOF COMPOSITION SHINGLE ROOF ICE AND WATER SHEILD 5/8" OSB ROOF SHEATHING ENGINEERED TRUSSES AT 24" O.C. R-49 BLOWN-IN INSULATION 5/8" GYPSUM BOARD CEILING

STEEL RAIL WITH 2x2 POSTS, — 1x3 TOP RAIL AND STAINLESS STEEL CABLE RAIL AT 3" O.C. 


GARAGE FLOOR FLOORING PER PLAN 4" CONCRETE SLAB #3 REBAR AT 18" O.C. EACH WAY STRUCTURAL FILL TO EXCAVATION

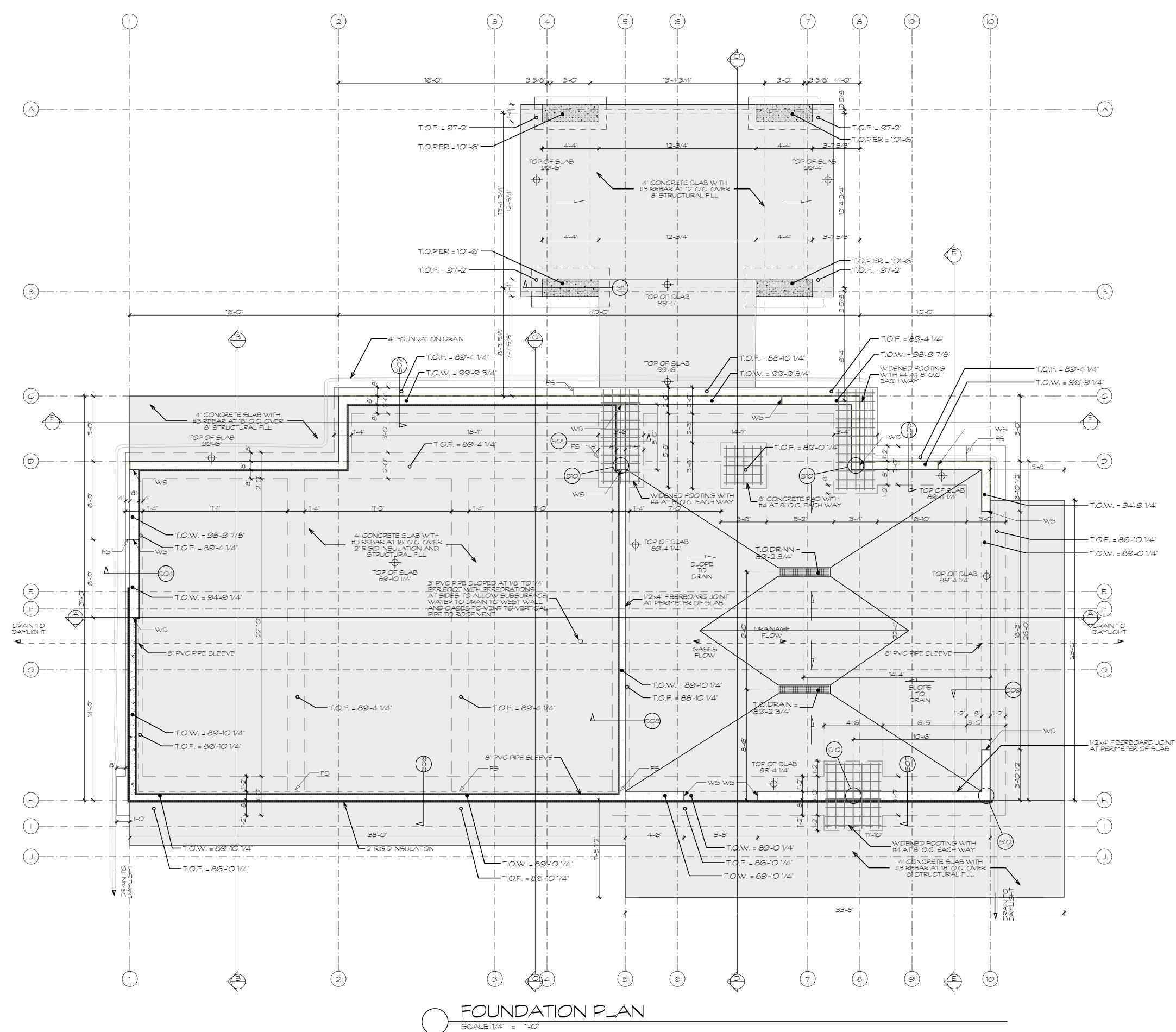
T<u>OP OF GARAGE FLOOR</u> 89-4 1/4"





### Μ 8 0 Σ en ce Colora Ð 0 Φ S N N Ð **On** Lane Gilberts( 210 Grizzly L








#### FOUNDATION LEGEND

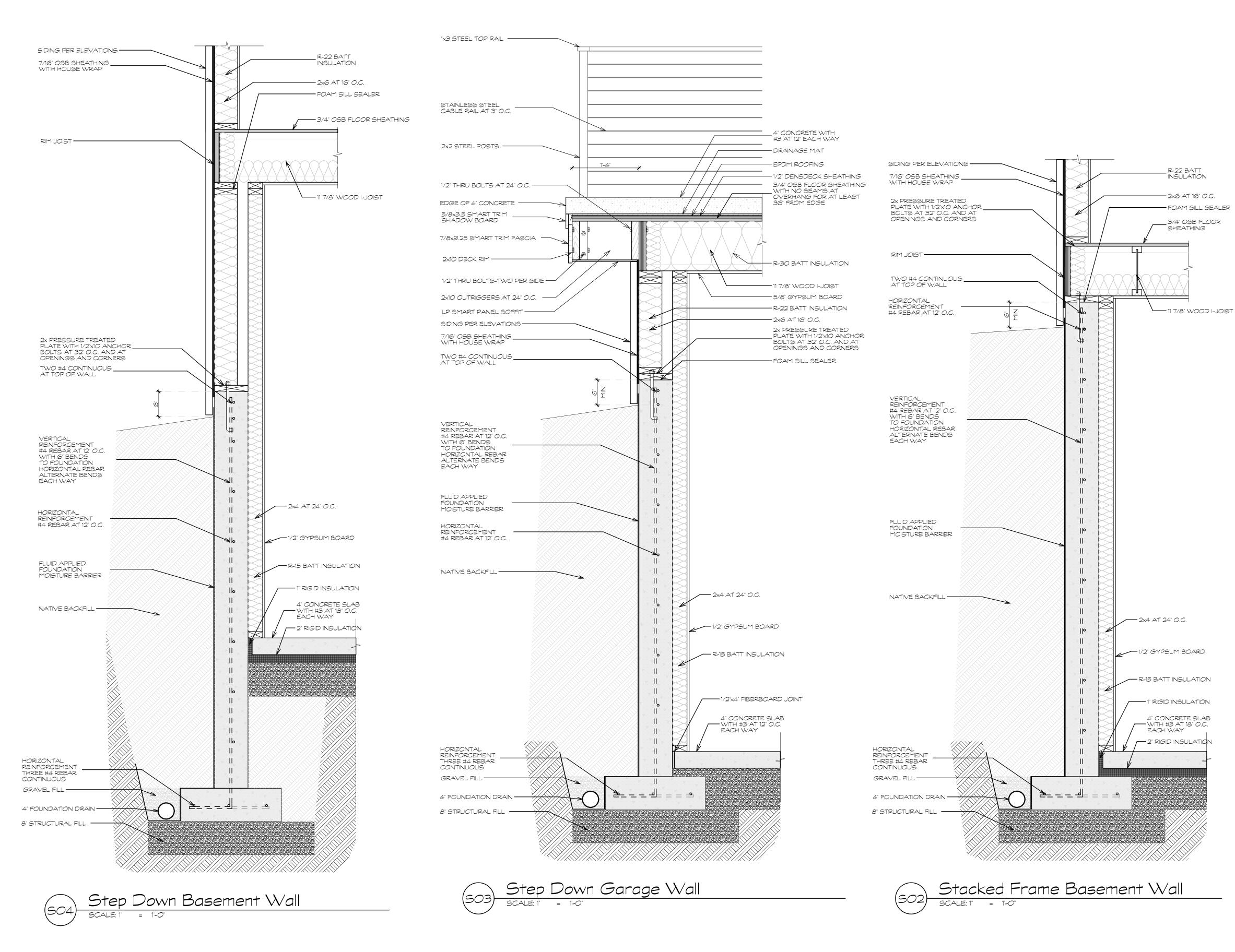
STEP IN WALL HEIGHT	WS-
STEP IN FOUNDATION HEIG	GHT FS
TOP OF WALL	T.O.W. 97-6"
TOP OF FOUNDATION	T.O.F. 87-6"

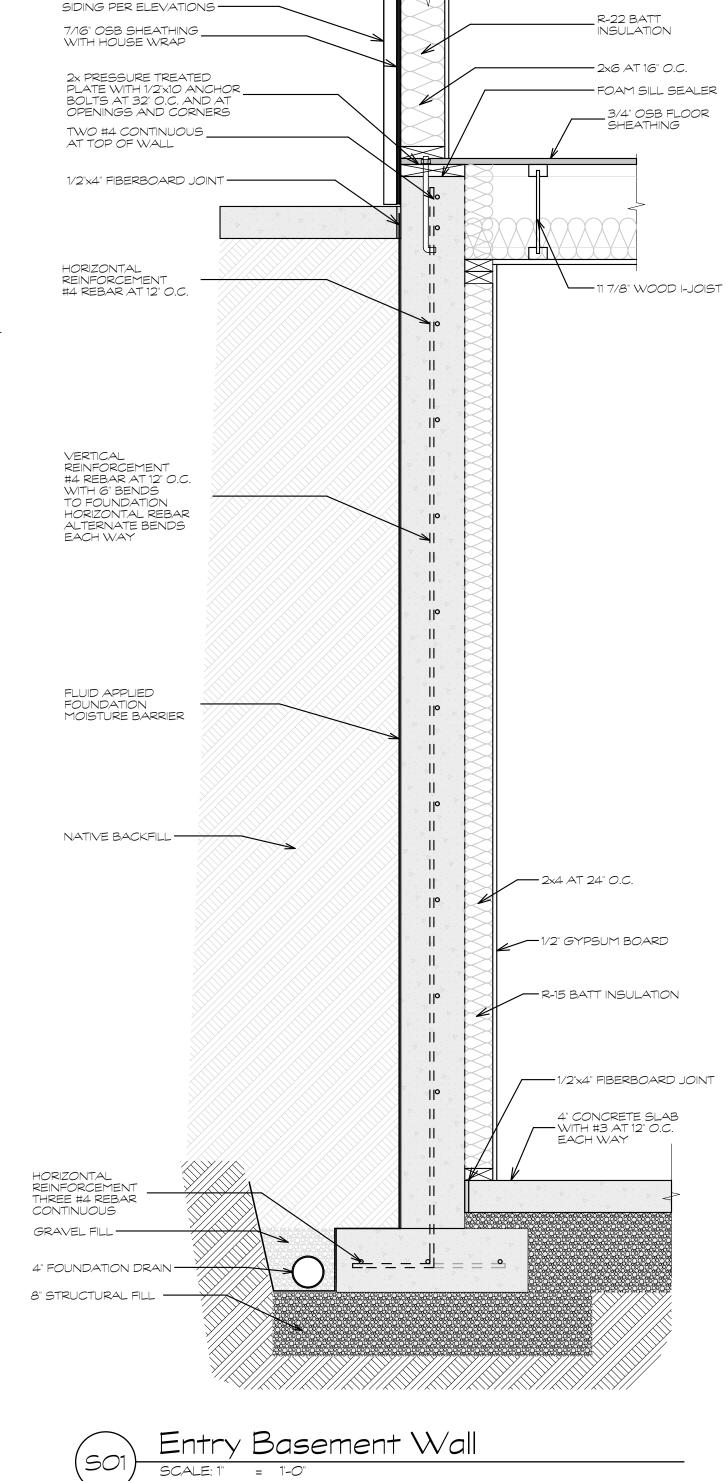
OWNER: Doug and Cathy Gilbertson Durango, Colorado 81301 CONTRACTOR: Will Construction Kurt Will PO Box 438 Bayfield, Colorado 81122 970-884-9830 ARCHITECT: Ford Architecture Don Ford 401 W28th Street Durango Colorado 81301 970-749-4215



## $\overline{}$ $\infty$ ор **ence** o Colorac side ango **L** Ð **On** Lane Gilberts 210 Grizzly S







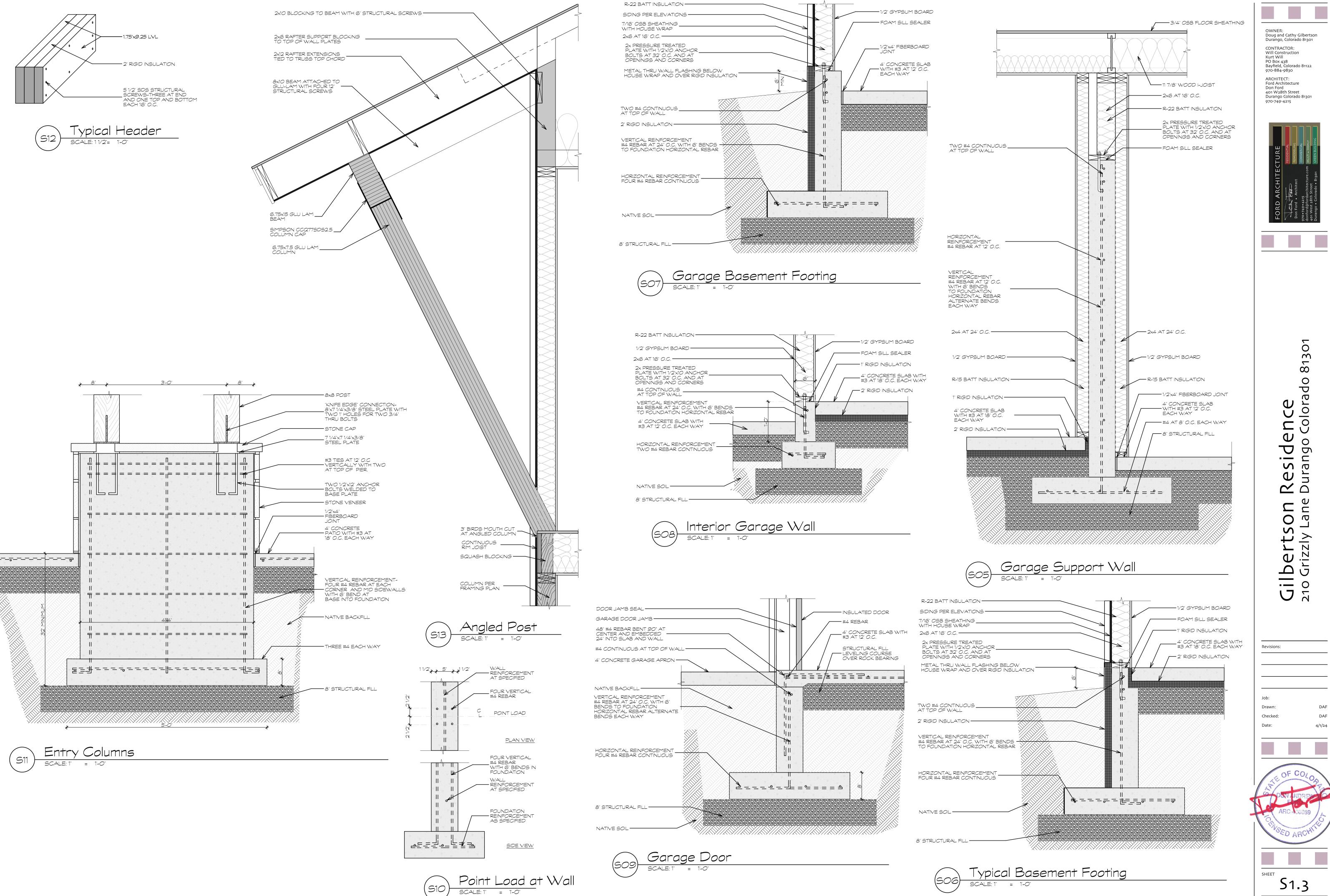
OWNER: Doug and Cathy Gilbertson Durango, Colorado 81301 CONTRACTOR: Will Construction Kurt Will PO Box 438 Bayfield, Colorado 81122 970-884-9830 ARCHITECT: Ford Architecture Don Ford 401 W28th Street Durango Colorado 81301 970-749-4215

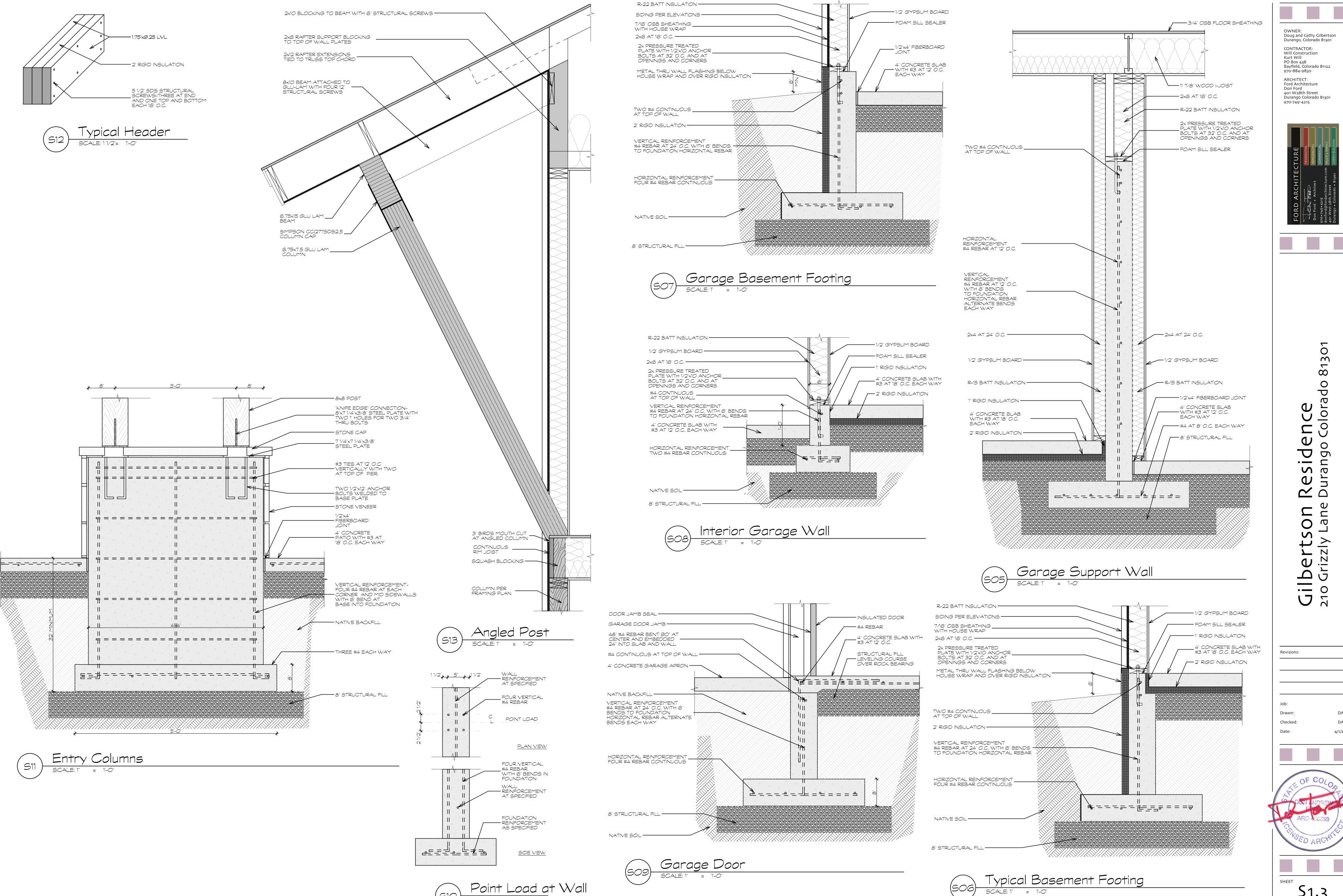


0 Μ  $\overline{}$ 8 0 Δ ГЪ Ð Color Φ 0 Φ ·— c a N 11 Re Du **On** Lane S Gilberts 210 Grizzly

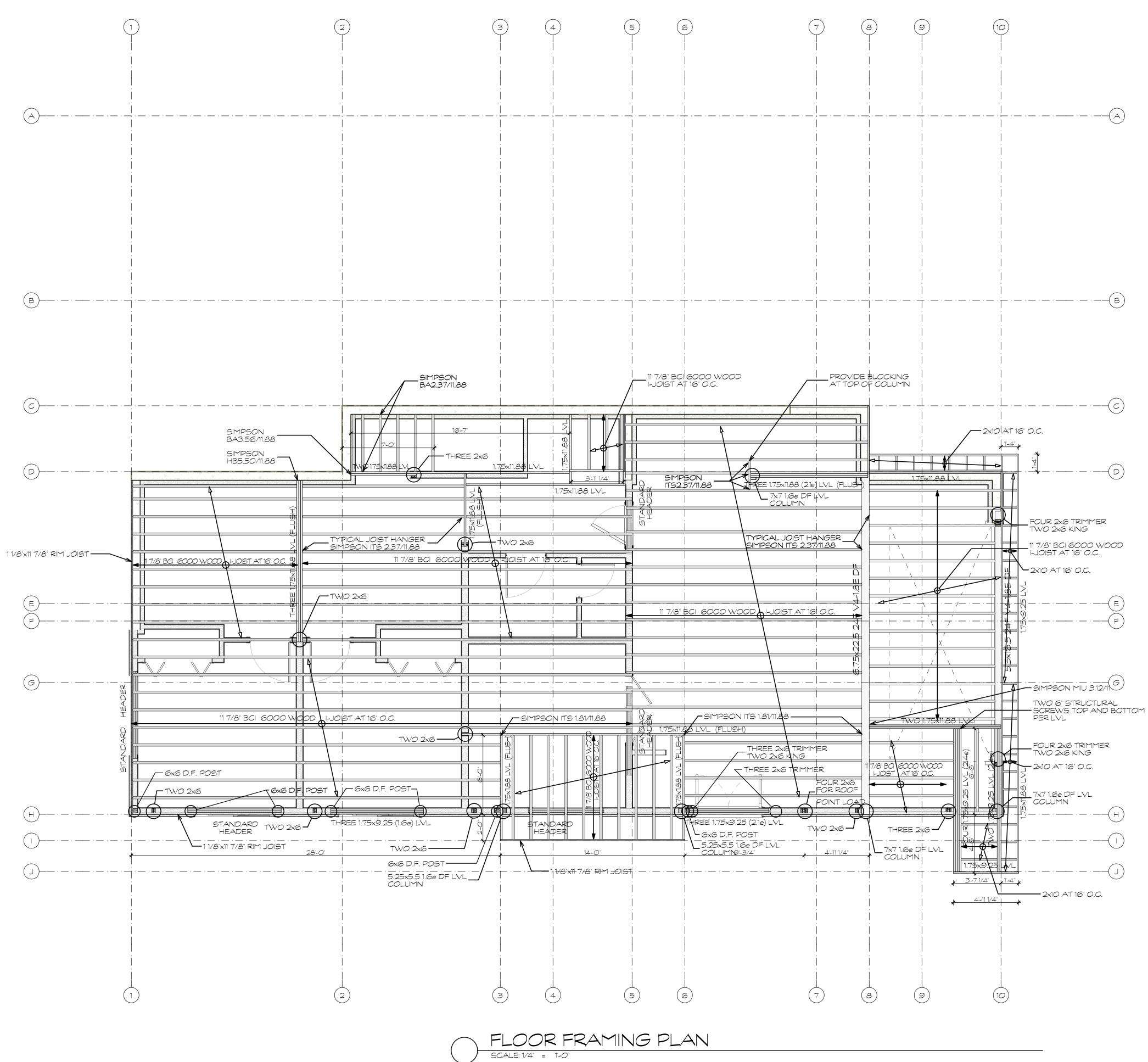
\_







Details



OWNER: Doug and Cathy Gilbertson Durango, Colorado 81301 CONTRACTOR: Will Construction Kurt Will PO Box 438 Bayfield, Colorado 81122 970-884-9830 ARCHITECT: Ford Architecture Don Ford 401 W28th Street Durango Colorado 81301 970-749-4215

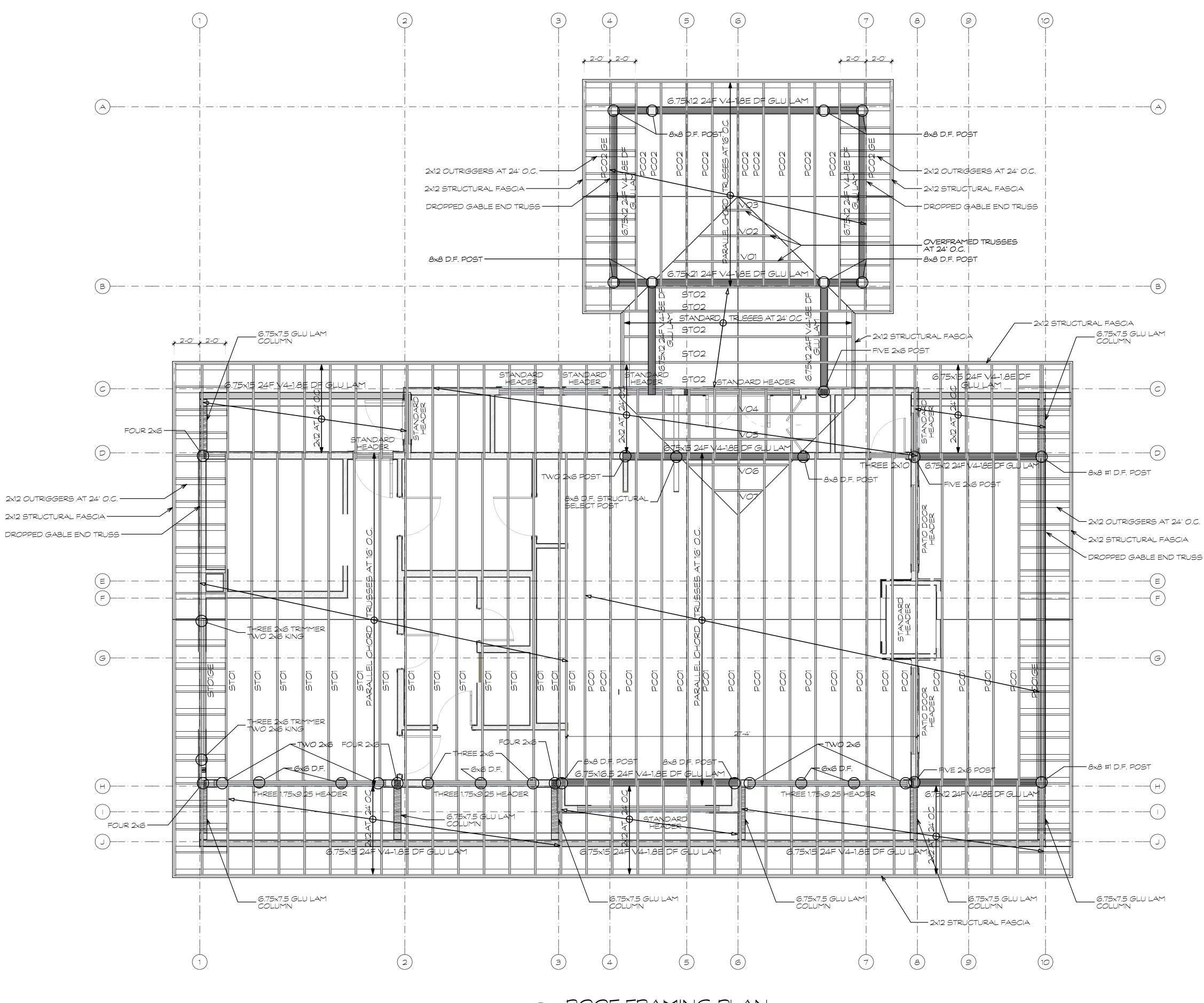


 $\overline{}$ ò op **Sidence** rango Colorad Ð  $\mathbf{r}$ **ON** Lane S **iilberts** 10 Grizzly 5 U

~

Ő





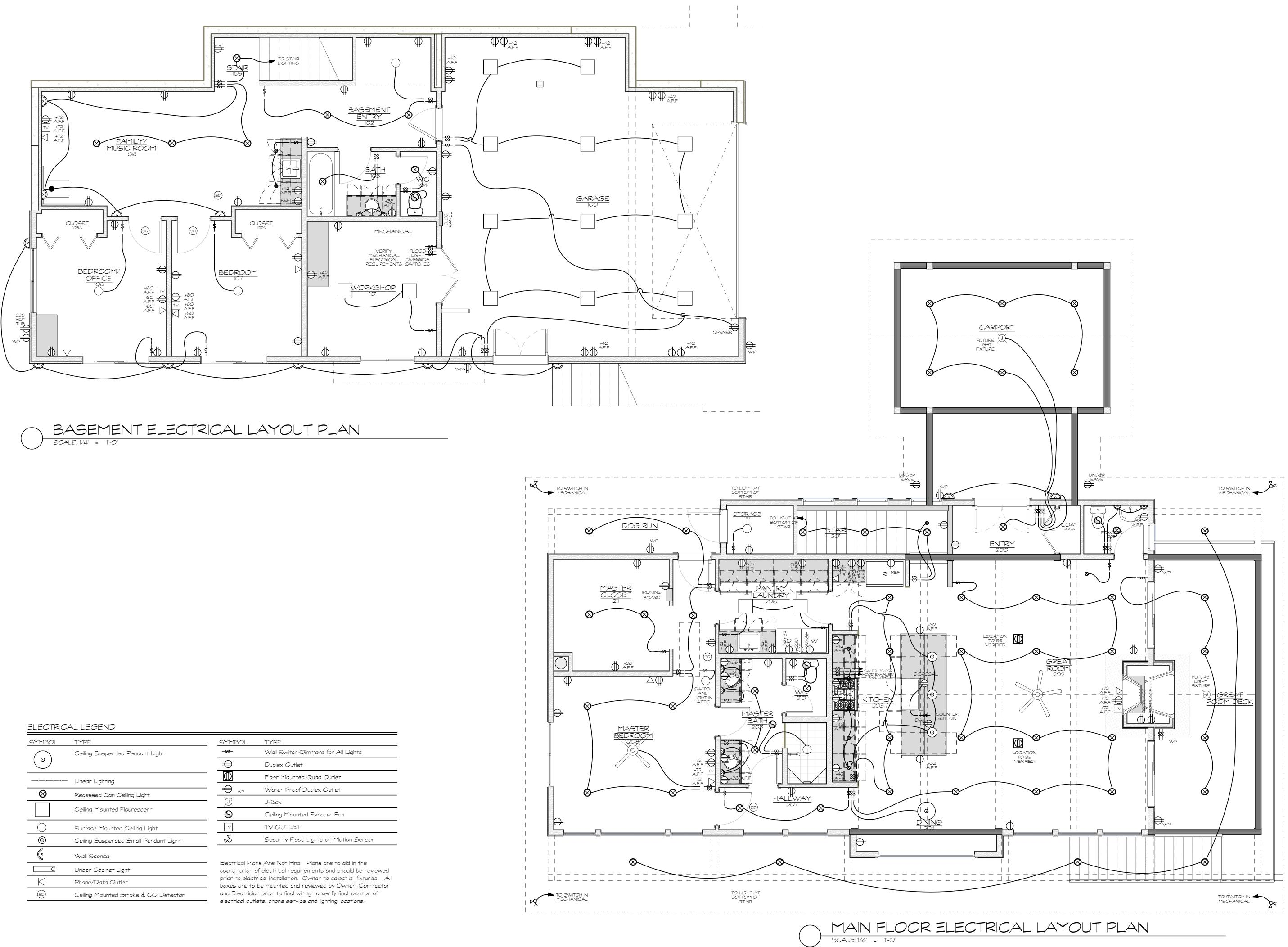
SCALE: 1/4" = 1-0"

OWNER: Doug and Cathy Gilbertson Durango, Colorado 81301 CONTRACTOR: Will Construction Kurt Will PO Box 438 Bayfield, Colorado 81122 970-884-9830 ARCHITECT: Ford Architecture Don Ford 401 W28th Street Durango Colorado 81301 970-749-4215



Gilbertson Residence 210 Grizzly Lane Durango Colorado 8130





SYMBOL	TYPE
$\bigcirc$	Ceiling Suspended Pendant Light
	Linear Lighting
$\otimes$	Recessed Can Ceiling Light
	Ceiling Mounted Flourescent
$\bigcirc$	Surface Mounted Ceiling Light
0	Ceiling Suspended Small Pendant Light
C	Wall Sconce
	Under Cabinet Light
$\square$	Phone/Data Outlet
SD	Ceiling Mounted Smoke & CO Detector

SYMBOL	TYPE
<del>-</del> ∽-	Wall Switch-Dimmers for All Lights
$\oplus$	Duplex Outlet
$\bigcirc$	Floor Mounted Quad Outlet
	Water Proof Duplex Outlet
Ú	J-Box
0	Ceiling Mounted Exhaust Fan
TV	TV OUTLET
28	Security Flood Lights on Motion Sensor



OWNER: Doug and Cathy Gilbertson Durango, Colorado 81301



