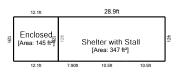
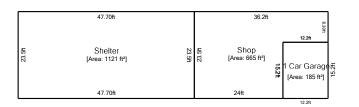
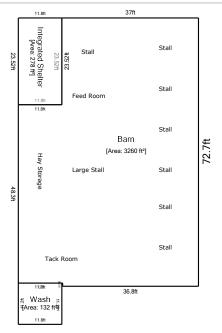
Sketch				
Case Number:	20240815-1	File Number:	202408	
Address:	1686 Castle Rock Farm Rd			
City / State:	Pittsboro / NC	Zip / County:	27312 /	
Borrower:				
Lender or Client:	Sandra Savage	Address:		
Prepared By:	Laura Fuelleman	Prepared By A		







26 ft

Living Area	Nonliving Area	
Shelter with Stall	346.8 ft <sup>2</sup> Barn	3259.66 ft <sup>2</sup>
	Integrated Shelter	277.54 ft <sup>2</sup>
	Wash	132.16 ft <sup>2</sup>
	Enclosed	145.2 ft²
	Shop	665.26 ft <sup>2</sup>
	1 Car Garage	185.44 ft²
	Shelter	1120.95 ft²
Total Living Area (rounded):	347 ft² Total Non-Living Area (rounded):	5786 ft <sup>2</sup>

This document is designed to be a record of total finished square feet to aid the listing agent in gathering the square feet facts of the property. Measurements are obtained by physical observation of the property by a certified Home Measurement Specialist. The method of measuring the subject home is in accordance with the NC Residential Square Footage Guidelines and those approved by the American National Standards Institute, Inc (ANSI), which are recognized by the North Carolina Real Estate Commission as comparable standards. Within every measurement project, some degree of art of opinion may be applied as well as rounding as set forth in the standards. Final finished square footage will be rounded to the nearest whole number with the goal of being within a 5% margin of error. Information deemed reliable, but not guaranteed.

©2023 REMarketable Solutions

