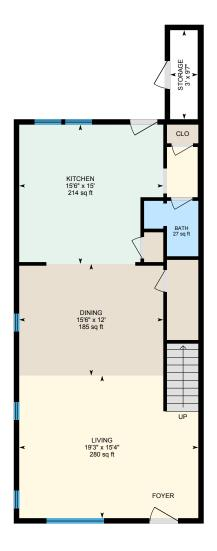
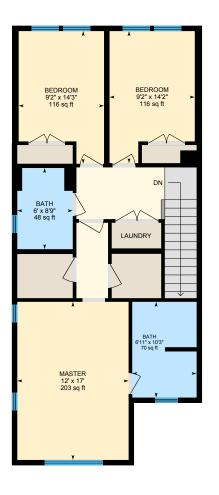
Main Building: Total Exterior Area Above Grade 1813 sq ft



1st Floor Exterior Area 901 sq ft





2nd Floor Exterior Area 912 sq ft

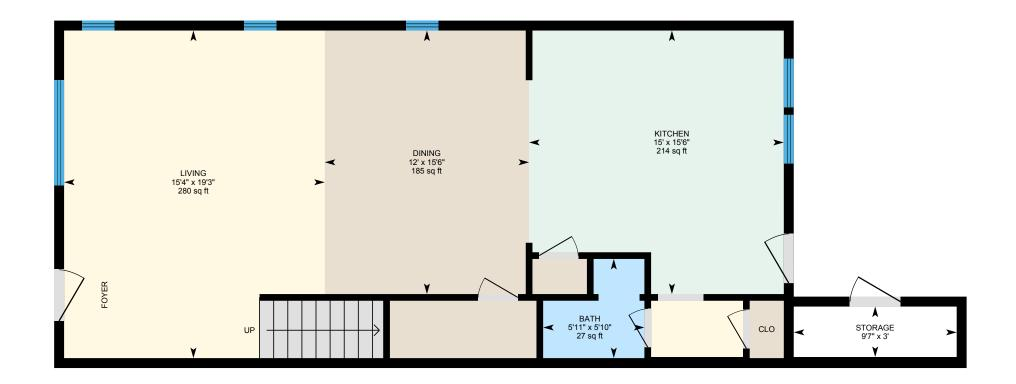




PREPARED: Mar, 2020



1st Floor Total Exterior Area 901 sq ft
Total Interior Area 816 sq ft







2nd Floor Total Exterior Area 912 sq ft
Total Interior Area 834 sq ft









Property Details

Room Measurements

Only major rooms are listed. Some listed rooms may be excluded from total interior floor area (e.g. garage). Room dimensions are largest length and width; parts of room may be smaller. Room area is not always equal to product of length and width.

Main Building

1ST FLOOR

Bath: 5'10" x 5'11" | 27 sq ft Dining: 15'6" x 12' | 185 sq ft Kitchen: 15'6" x 15' | 214 sq ft Living: 19'3" x 15'4" | 280 sq ft

Storage: 3' x 9'7"

2ND FLOOR

Bath: 6' x 8'9" | 48 sq ft

Bath: 6'11" x 10'3" | 70 sq ft

Bedroom: 9'2" x 14'3" | 116 sq ft

Bedroom: 9'2" x 14'2" | 116 sq ft

Master: 12' x 17' | 203 sq ft

Floor Area Information

For explanation of floor area calculations and method of measurement please see https://youriguide.com/measure/. All displayed floor areas are rounded to nearest integer. Total area is computed before rounding and may not equal to sum of displayed floor areas.

Main Building

1ST FLOOR

Interior Area: 816 sq ft
Excluded Area: 28 sq ft
Perimeter Wall Length: 146 ft
Perimeter Wall Thickness: 7.0 in
Exterior Area: 901 sq ft

2ND FLOOR

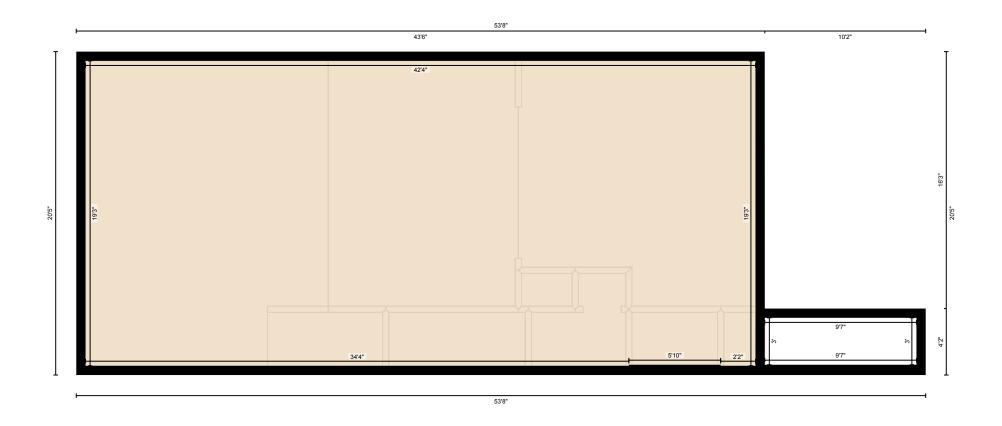
Interior Area: 834 sq ft
Perimeter Wall Length: 133 ft
Perimeter Wall Thickness: 7.0 in
Exterior Area: 912 sq ft

Total Above Grade Floor Area

Main Building Interior: 1650 sq ft Main Building Excluded: 28 sq ft **Main Building Exterior: 1813 sq ft**



Measurement Diagram for: 1st Floor Exterior Wall Thickness: 7.0 in



Measurement Diagram for: 2nd Floor Exterior Wall Thickness: 7.0 in

