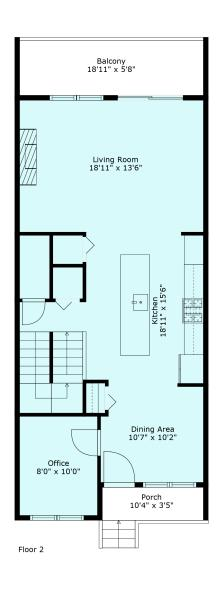
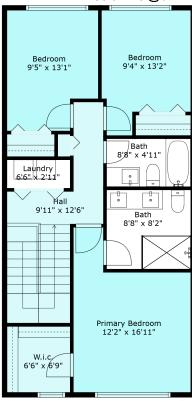
Garage 18'10" x 20'1" 8'2" x 4'10" 00 Kitchen 12'1" x 11'6" Living Room 10'7" x 7'1" Bedroom 7'10" x 9'11" Patio Floor 1



116 46150 Thomas Rd

Sabrina Vandenbrink PREC sabrina@chilliwackproperties.net

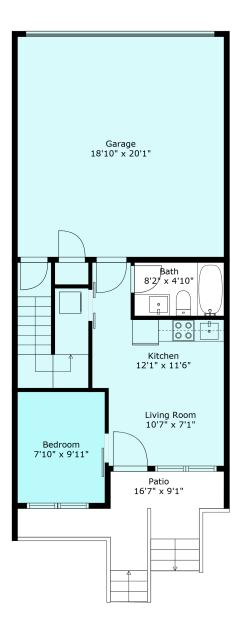


Floor 3

Estimated Areas:







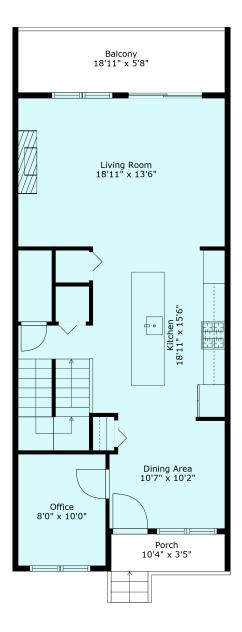
116 46150 Thomas Rd

Sabrina Vandenbrink PREC sabrina@chilliwackproperties.net

Estimated Areas:







116 46150 Thomas Rd

Sabrina Vandenbrink PREC sabrina@chilliwackproperties.net

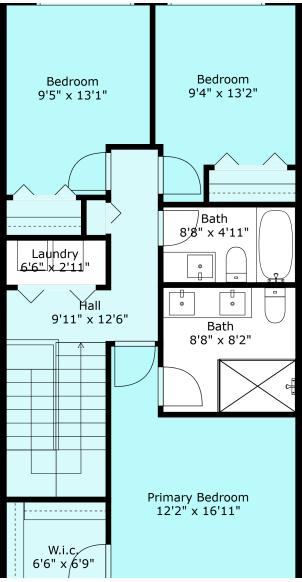
Estimated Areas:





116 46150 Thomas Rd

Sabrina Vandenbrink PREC sabrina@chilliwackproperties.net



Estimated Areas:



